# 2020 EAVS Data Brief: Texas

## + Voter Registration

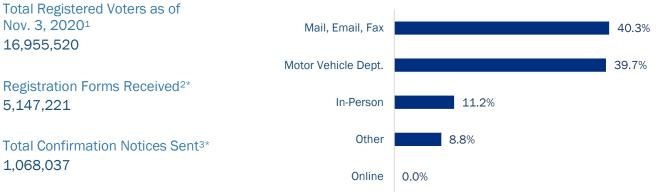
Nov. 3. 20201

16,955,520

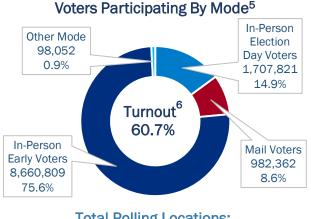
5,147,221

1,068,037

#### Source of Registration Applications<sup>4</sup>

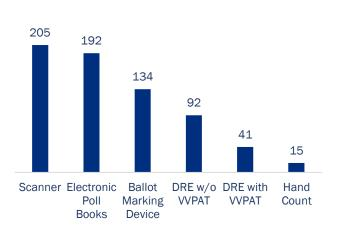


## Voter Turnout



**Total Polling Locations:** Election Day:7 6.580 Early Voting:8 3,024

## Election Technology



### Mail Balloting

Mail Ballots Transmitted<sup>10</sup> 1,208,665

Mail Ballots Counted<sup>12</sup> 982,362 (99.4% of returned)

Mail Ballots Returned<sup>11</sup> 988,364 (81.8% of transmitted)

Mail Ballots Rejected<sup>13</sup> 8,304 (0.8% of returned)

#### **Mail Voting Policies**

Excuse is required for mail voting14 Does not conduct all-mail elections<sup>15</sup> No permanent absentee voting list<sup>16</sup>

#### Notes

EAVS data and reports may be downloaded at www.eac.gov.

The data shown are certified as final by state election authorities. Responses of "Does not apply," "Data not available, " and "Valid skip" are shown as zeroes or dashes. Percentages may not sum to 100% because of missing data or rounding.

\* Close of registration for 2018 general election to close of registration for 2020 general election.

<sup>1</sup>A1a of EAVS.

<sup>2</sup> A3a of EAVS.

<sup>3</sup> A8a of EAVS.

<sup>4</sup> Mail, Email, Fax is A4a. In-Person is A4b. Online is A4c. Motor Vehicle Dept. is A4d. Other is the sum of A4e-A4I. Denominator is A3a.

<sup>5</sup> In-Person Election Day Voters is F1b. Mail Voters is F1d+F1g. In-Person Early Voters is F1f. Other Mode is F1c+F1e+F1h. Denominator is sum of F1b-F1h

<sup>6</sup> F1a of EAVS. Denominator is citizen voting age population (CVAP). 7 D3a of EAVS.

8 D4a of EAVS.

<sup>9</sup> F3a-d, F5a, F6a, F7a, F8a, and F11a of EAVS.

<sup>10</sup>C1a of EAVS.

- <sup>11</sup> C1b of EAVS. 12 C3a of EAVS.
- <sup>13</sup> C4a of EAVS.
- <sup>14</sup>Q17 of Policy Survey.

<sup>15</sup> Q18 and Q18a of Policy

Survey.

<sup>16</sup> Q19 of Policy Survey.

## Technology Used by Jurisdictions<sup>9</sup>