

2020 EAVS Data Brief: Puerto Rico

+ Voter Registration

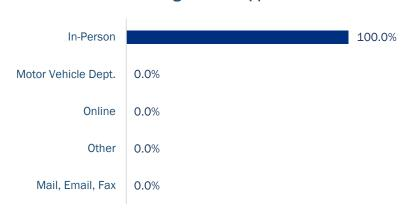
Total Registered Voters as of Nov. 3, 2020¹ 2,355,894

Registration Forms Received^{2*} 121,352

Total Confirmation Notices Sent^{3*}

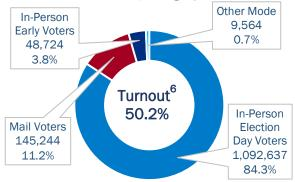
--

Source of Registration Applications⁴



+ Voter Turnout

Voters Participating By Mode⁵

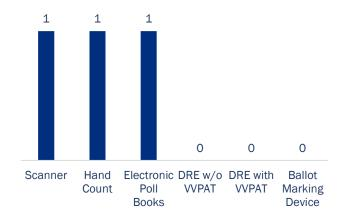


Total Polling Locations:

Election Day:7 1,259 Early Voting:8 353

+ Election Technology

Technology Used by Jurisdictions⁹



+ Mail Balloting

Mail Ballots Transmitted¹⁰ 22,403

Mail Ballots Returned¹¹ 22,402 (100.0% of transmitted)

Mail Ballots Counted¹² 22,402 (100.0% of returned)

Mail Ballots Rejected¹³

Mail Voting Policies

Excuse is required for mail voting¹⁴ Does not conduct all-mail elections¹⁵ No permanent absentee voting list¹⁶

Notes

EAVS data and reports may be downloaded at www.eac.gov.

The data shown are certified as final by state election authorities. Responses of "Does not apply," "Data not available," and "Valid skip" are shown as zeroes or dashes. Percentages may not sum to 100% because of missing data or rounding.

- * Close of registration for 2018 general election to close of registration for 2020 general election.
- ¹A1a of EAVS.
- ² A3a of EAVS.
- ³ A8a of EAVS.
- ⁴ Mail, Email, Fax is A4a. In-Person is A4b. Online is A4c. Motor Vehicle Dept. is A4d. Other is the sum of A4e-A4l. Denominator is A3a.
- ⁵ In-Person Election Day Voters is F1b. Mail Voters is F1d+F1g. In-Person Early Voters is F1f. Other Mode is F1c+F1e+F1h. Denominator is sum of F1b-F1h

- ⁶ F1a of EAVS. Denominator is citizen voting age population (CVAP).
- ⁷ D3a of EAVS.
- 8 D4a of EAVS.
- ⁹ F3a-d, F5a, F6a, F7a, F8a, and F11a of EAVS.
- ¹⁰C1a of EAVS.
- ¹¹ C1b of EAVS.
- 12 C3a of EAVS.
- ¹³ C4a of EAVS.
- ¹⁴Q17 of Policy Survey.
- ¹⁵ Q18 and Q18a of Policy Survey.
- ¹⁶ Q19 of Policy Survey.