

2020 EAVS Data Brief: Oregon

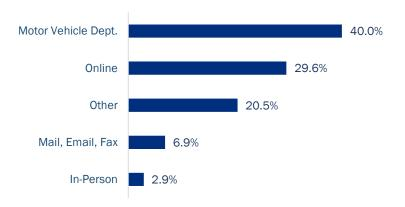
+ Voter Registration

Total Registered Voters as of Nov. 3, 2020¹ 2,944,588

Registration Forms Received^{2*} 1,955,345

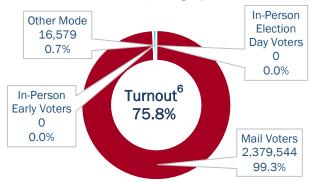
Total Confirmation Notices Sent^{3*} 329,443

Source of Registration Applications⁴



+ Voter Turnout

Voters Participating By Mode⁵

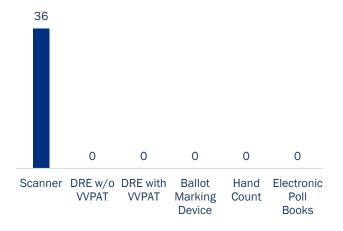


Total Polling Locations:

Election Day:7 36 Early Voting:8 --

+ Election Technology

Technology Used by Jurisdictions9



+ Mail Balloting

Mail Ballots Transmitted¹⁰ 2,924,063

Mail Ballots Returned¹¹ 2,397,091 (82.0% of transmitted)

Mail Ballots Counted¹² 2,379,544 (99.3% of returned)

Mail Ballots Rejected¹³ 17,547 (0.7% of returned)

Mail Voting Policies

No excuse is required for mail voting¹⁴ Conducts all-mail elections statewide¹⁵ Some voters can register as permanent absentee¹⁶

Notes

EAVS data and reports may be downloaded at www.eac.gov.

The data shown are certified as final by state election authorities. Responses of "Does not apply," "Data not available, " and "Valid skip" are shown as zeroes or dashes. Percentages may not sum to 100% because of missing data or rounding.

- * Close of registration for 2018 general election to close of registration for 2020 general election.
- ¹A1a of EAVS.
- ² A3a of EAVS.
- ³ A8a of EAVS.
- ⁴ Mail, Email, Fax is A4a. In-Person is A4b. Online is A4c. Motor Vehicle Dept. is A4d. Other is the sum of A4e-A4l. Denominator is A3a.
- ⁵ In-Person Election Day Voters is F1b. Mail Voters is F1d+F1g. In-Person Early Voters is F1f. Other Mode is F1c+F1e+F1h. Denominator is sum of F1b-F1h

- ⁶ F1a of EAVS. Denominator is citizen voting age population (CVAP).
- ⁷ D3a of EAVS.
- 8 D4a of EAVS.
- ⁹ F3a-d, F5a, F6a, F7a, F8a, and F11a of EAVS.
- ¹⁰C1a of EAVS.
- ¹¹ C1b of EAVS.
- 12 C3a of EAVS.
- ¹³ C4a of EAVS.
- ¹⁴Q17 of Policy Survey.
- 15 Q18 and Q18a of Policy Survey.
- ¹⁶ Q19 of Policy Survey.