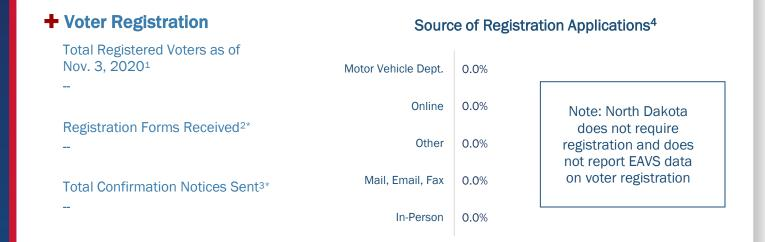
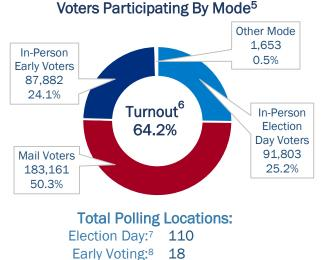
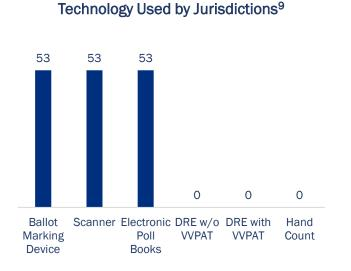
2020 EAVS Data Brief: North Dakota



+ Voter Turnout



Election Technology



+ Mail Balloting

Mail Ballots Transmitted¹⁰ 214,506

Mail Ballots Counted¹² 183,152 (99.8% of returned) transmitted)

183,544 (85.6% of

Mail Ballots Returned¹¹

Mail Ballots Rejected¹³ 392 (0.2% of returned)

Mail Voting Policies

No excuse is required for mail voting¹⁴ Does not conduct all-mail elections¹⁵ No permanent absentee voting list¹⁶

Notes

EAVS data and reports may be downloaded at www.eac.gov.

The data shown are certified as final by state election authorities. Responses of "Does not apply," "Data not available, " and "Valid skip" are shown as zeroes or dashes. Percentages may not sum to 100% because of missing data or rounding.

* Close of registration for 2018 general election to close of registration for 2020 general election.

¹A1a of EAVS.

² A3a of EAVS.

³ A8a of EAVS.

⁴ Mail, Email, Fax is A4a. In-Person is A4b. Online is A4c. Motor Vehicle Dept. is A4d. Other is the sum of A4e-A4l. Denominator is A3a.

⁵ In-Person Election Day Voters is F1b. Mail Voters is F1d+F1g. In-Person Early Voters is F1f. Other Mode is F1c+F1e+F1h. Denominator is sum of F1b-F1h. ⁶ F1a of EAVS. Denominator is citizen voting age population (CVAP).
⁷ D3a of EAVS.

⁸ D4a of EAVS.

⁹ F3a-d, F5a, F6a, F7a, F8a, and F11a of EAVS.

¹⁰C1a of EAVS.

- ¹¹ C1b of EAVS. ¹² C3a of EAVS.
- ¹³ C4a of EAVS.

¹⁴Q17 of Policy Survey.

¹⁵ Q18 and Q18a of Policy

Survey.

¹⁶ Q19 of Policy Survey.

TE