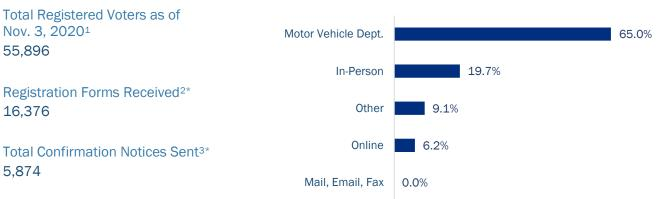
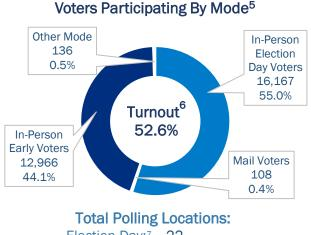
2020 EAVS Data Brief: Guam

1





Voter Turnout



Election Day:7 22

Early Voting:⁸ 5

Mail Ballots Transmitted⁹

Mail Ballots Counted¹¹

Mail Voting Policies

108 (83.7% of returned)

Excuse is required for mail voting¹³

Does not conduct all-mail elections¹⁴

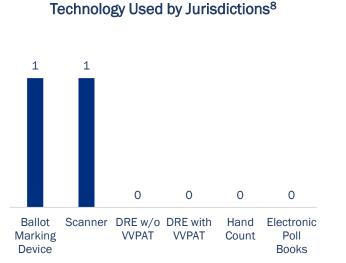
No permanent absentee voting list¹⁵

Mail Balloting

193

Election Technology

Source of Registration Applications⁴



Notes

Mail Ballots Returned¹⁰

Mail Ballots Rejected¹²

21 (16.3% of returned)

129 (66.8% of

transmitted)

EAVS data and reports may be downloaded at www.eac.gov.

The data shown are certified as final by state election authorities. Responses of "Does not apply," "Data not available, " and "Valid skip" are shown as zeroes or dashes. Percentages may not sum to 100% because of missing data or rounding.

* Close of registration for 2018 general election to close of registration for 2020 general election.

¹A1a of EAVS.

² A3a of EAVS.

³ A8a of EAVS.

⁴ Mail, Email, Fax is A4a. In-Person is A4b. Online is A4c. Motor Vehicle Dept. is A4d. Other is the sum of A4e-A4I. Denominator is A3a.

⁵ In-Person Election Day Voters is F1b. Mail Voters is F1d+F1g. In-Person Early Voters is F1f. Other Mode is F1c+F1e+F1h. Denominator is sum of F1b-F1h

⁶ F1a of EAVS. Denominator is A1b.

- 7 D3a of EAVS.
- 8 D4a of EAVS.

⁹ F3a-d, F5a, F6a, F7a, F8a, and F11a of EAVS.

- ¹⁰C1a of EAVS.
- ¹¹ C1b of EAVS.
- 12 C3a of EAVS.
- ¹³ C4a of EAVS.
- ¹⁴Q17 of Policy Survey.
- ¹⁵ Q18 and Q18a of Policy Survey.
- ¹⁶ Q19 of Policy Survey.