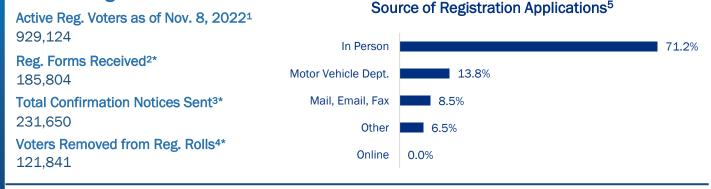
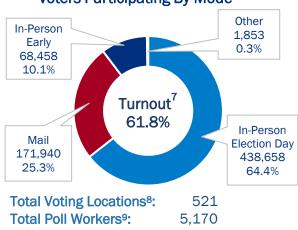
2022 EAVS Data Brief: Maine

+ Voter Registration



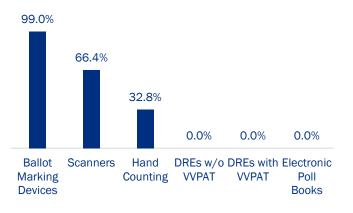
+ Voting and Turnout



Voters Participating By Mode⁶

+ Election Technology

Percentage of Jurisdictions Using...¹⁰



Notes

EAVS data and reports may be downloaded at www.eac.gov /research-and-data/datasets-codebooks-and-surveys.

Responses of "Does not apply," "Data not available," and "Valid skip" are shown as zeroes or dashes. Percentages may not sum to 100% because of missing data or rounding.

* Close of registration for 2020 general election to close of registration for 2022 general election.	9 1 1
¹ A1b of EAVS.	r
² A3a of EAVS.	Ş
³ A8a of EAVS.	1
⁴ A9a of EAVS.	1
5 Mail Email Eavia Ma (A2a	1

Mail, Email, Fax is A4a/A3a. In Person is A4b/A3a. Online is A4c/A3a. Motor Vehicle Dept. is A4d/A3a. Other is the sum of A4e-A4I/A3a. May not sum to 100% because of missing data.

⁶ In-Person Election Day is F1b. Mail is F1d+F1g. In-Person Early is F1f. Other is F1c+F1e+F1h.

7 F1a of EAVS divided by citizen voting age population (CVAP).

8 D2a of EAVS.

⁹ D7a of FAVS.

¹⁰ F3a-f, F5a-F9a of EAVS; number of jurisdictions that responded "Yes" divided by number of jurisdictions in state/territory.

- ¹¹C1a of EAVS.
- 12 C1b/C1a of EAVS.
- 13 C8a/C1b of EAVS.
- 14 C9a/C1b of EAVS.
- 15 Q17 and Q17a of Policy Survey.
- ¹⁶ Q19 of Policy Survey.
- ¹⁷ Q20 of Policy Survey.

18 Q36 of Policy Survey. See survey questionnaire for full definitions of each type of audit.

Mail Ballots

- 181,719 mail ballots transmitted¹¹
- 95.2% of transmitted mail ballots returned by voters¹²
- 99.4% of returned mail ballots counted¹³
- 0.6% of returned mail ballots rejected¹⁴
- Did not conduct all-mail election¹⁵
- Allowed drop boxes¹⁶
- Allowed ballot curing¹⁷

Election Audits¹⁸

	Access audit		Legal audit
	Ballot design audit	\checkmark	Logic and accuracy testing
\checkmark	Ballot reconciliation audit		Post-election tabulation audit
\checkmark	Compliance/ procedural audit		Other

Eligibility audit