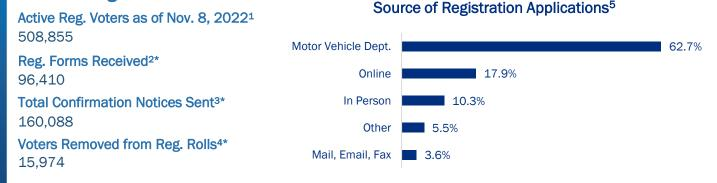
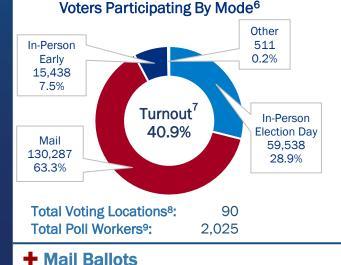


+ Voter Registration

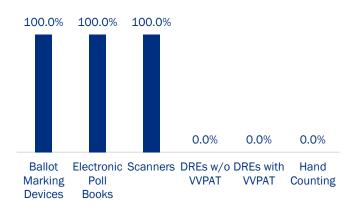


+ Voting and Turnout



Election Technology

Percentage of Jurisdictions Using...¹⁰



Notes

EAVS data and reports may be downloaded at <u>www.eac.gov</u> /research-and-data/datasets-codebooks-and-surveys.

Responses of "Does not apply," "Data not available," and "Valid skip" are shown as zeroes or dashes. Percentages may not sum to 100% because of missing data or rounding.

- * Close of registration for 2020 general election to close of registration for 2022 general election.
 ¹ A1b of EAVS.
 ² A3a of EAVS.
 - ASA UI EAVS
 - ³ A8a of EAVS.
 - ⁴ A9a of EAVS.

⁵ Mail, Email, Fax is A4a/A3a. In Person is A4b/A3a. Online is A4c/A3a. Motor Vehicle Dept. is A4d/A3a. Other is the sum of A4e–A4l/A3a. May not sum to 100% because of missing data.

⁶ In-Person Election Day is F1b. Mail is F1d+F1g. In-Person Early is F1f. Other is F1c+F1e+F1h.

⁷ F1a of EAVS divided by citizen voting age population (CVAP).

⁸ D2a of EAVS.

⁹ D7a of EAVS.

¹⁰ F3a-f, F5a-F9a of EAVS; number of jurisdictions that responded "Yes" divided by number of jurisdictions in state/territory.

- ¹¹C1a of EAVS.
- ¹² C1b/C1a of EAVS.
- ¹³ C8a/C1b of EAVS.
- ¹⁴ C9a/C1b of EAVS.
- $^{\rm 15}$ Q17 and Q17a of Policy Survey.
- ¹⁶ Q19 of Policy Survey.
- ¹⁷ Q20 of Policy Survey.

¹⁸ Q36 of Policy Survey. See survey questionnaire for full definitions of each type of audit.

► Election Audits¹⁸
 - Access audit
 - Ballot design audit
 ✓ Logic and accuracy testing

506,456 mail ballots transmitted¹¹

98.1% of returned mail ballots counted¹³

1.9% of returned mail ballots rejected¹⁴

Conducted all-mail election statewide¹⁵

 Ballot reconciliation audit
 ✓
 Post-election tabulation audit

 Compliance/
 - Other

26.2% of transmitted mail ballots returned by voters¹²

- procedural audit
- -- Eligibility audit

Allowed drop boxes¹⁶

• Allowed ballot curing¹⁷