

# 2022 EAVS Data Brief: Connecticut

# **+** Voter Registration

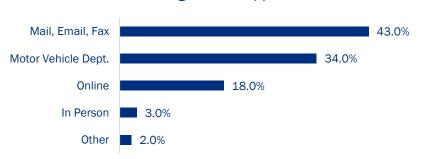
Active Reg. Voters as of Nov. 8, 2022<sup>1</sup> 2,259,575

Reg. Forms Received<sup>2\*</sup> 887,202

Total Confirmation Notices Sent<sup>3\*</sup> 83.937

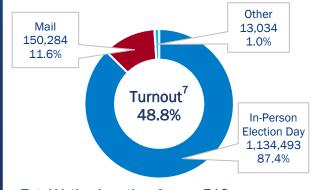
Voters Removed from Reg. Rolls<sup>4\*</sup> 157,239

### Source of Registration Applications<sup>5</sup>



## Voting and Turnout

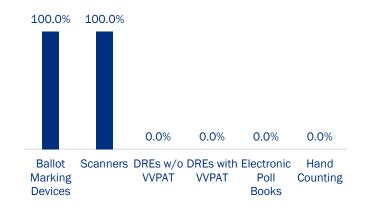
#### Voters Participating By Mode<sup>6</sup>



Total Voting Locations<sup>8</sup>: 718
Total Poll Workers<sup>9</sup>: 3,590

## + Election Technology

# Percentage of Jurisdictions Using...<sup>10</sup>



#### + Mail Ballots

- 204,840 mail ballots transmitted11
- 74.6% of transmitted mail ballots returned by voters<sup>12</sup>
- 98.4% of returned mail ballots counted13
- 1.6% of returned mail ballots rejected 14
- Did not conduct all-mail election<sup>15</sup>
- Allowed drop boxes<sup>16</sup>
- Did not allow ballot curing<sup>17</sup>

### + Election Audits18

 Access audit		Legal audit
 Ballot design audit	<b>√</b>	Logic and accuracy testing
 Ballot reconciliation audit	<b>√</b>	Post-election tabulation audit
 Compliance/ procedural audit		Other
 Eligibility audit		

#### Notes

EAVS data and reports may be downloaded at <a href="www.eac.gov/research-and-data/datasets-codebooks-and-surveys">www.eac.gov/research-and-data/datasets-codebooks-and-surveys</a>.

Responses of "Does not apply," "Data not available," and "Valid skip" are shown as zeroes or dashes. Percentages may not sum to 100% because of missing data or rounding.

- \* Close of registration for 2020 general election to close of registration for 2022 general election.
- <sup>1</sup>A1b of EAVS.
- <sup>2</sup> A3a of EAVS.
- <sup>3</sup> A8a of EAVS.
- <sup>4</sup> A9a of EAVS.
- <sup>5</sup> Mail, Email, Fax is A4a/A3a. In Person is A4b/A3a. Online is A4c/A3a. Motor Vehicle Dept. is A4d/A3a. Other is the sum of A4e-A4l/A3a. May not sum to 100% because of missing data.
- <sup>6</sup> In-Person Election Day is F1b. Mail is F1d+F1g. In-Person Early is F1f. Other is F1c+F1e+F1h.
- <sup>7</sup> F1a of EAVS divided by citizen voting age population (CVAP).
- 8 D2a of EAVS.

- <sup>9</sup> D7a of EAVS.
- <sup>10</sup> F3a-f, F5a-F9a of EAVS; number of jurisdictions that responded "Yes" divided by number of jurisdictions in state/territory.
- <sup>11</sup>C1a of EAVS.
- 12 C1b/C1a of EAVS.
- 13 C8a/C1b of EAVS.
- 14 C9a/C1b of EAVS.
- $^{\rm 15}$  Q17 and Q17a of Policy Survey.
- <sup>16</sup> Q19 of Policy Survey.
- <sup>17</sup> Q20 of Policy Survey.
- <sup>18</sup> Q36 of Policy Survey. See survey questionnaire for full definitions of each type of audit.