

6705 Odyssey Dr. Suite C Huntsville, AL 35806 Phone (256) 713-1111 Fax (256) 713-1112

Test Report for EAC VVSG 1.0 Certification Testing Election Systems & Software (ES&S) Voting System (EVS) 6.0.6.0

EAC Project Number: ESSEVS6060

Version: 04

Date: 12/23/2021



EAC Lab Code 1501



NVLAP LAB CODE 200908-0

SIGNATURES

Approved by:	Michael Walker Michael Walker, VSTL Project Manager	/2/23/202/ Date
Approved by:	Wendy Owens VSTL Program Manager	12/23/2021 Date

REVISIONS

Revision	Description	Date
00	Initial Release	11/12/2021
01	Revised based on EAC Comments	11/23/2021
02	Typos and Highlights removed	12/17/2021
03	Updated TDP versions and corrected typos	12/20/2021
04	Additional Comments by EAC	12/23/2021

TABLE OF CONTENTS

1.0	INTR	ODUCTION	1
1.1	Descri	iption and Overview of EAC System Being Modified	1
	1.1.1	Baseline Certified System	1
1.2	Refere	ences	3
1.3	Terms	s and Abbreviations	5
2.0	CERT	TIFICATION TEST BACKGROUND	5
2.1	Revisi	ion History	ε
2.2	Scope	of Testing	ε
	2.2.1	Modification Overview	7
		2.2.1.1 Detailed List of Changes	7
	2.2.2	Block Diagram	13
	2.2.3	Supported Functionality	18
	2.2.4	Supported Languages	18
	2.2.5	System Limits	19
	2.2.6	VVSG	21
	2.2.7	RFIs	21
	2.2.8	NOCs	21
3.0	TEST	FINDINGS AND RECOMMNEDATIONS	21
3.1	Summ	nary Findings and Recommendation	22
	3.1.1	Source Code Review	27
	3.1.2	Physical Configuration Audit (PCA)	28
	3.1.3	System Level Testing	28
		3.1.3.1 Functional Configuration Audit (FCA)	29
		3.1.3.2 Accuracy	29
		3.1.3.3 Volume and Stress Testing	30
		3.1.3.4 System Integration	31
		3.1.3.5 Security Review	32
	3.1.4	Usability and Accessibility	32
	3.1.5	Hardware Testing	33
3.2		Anomalies and Resolutions	37
3.3		Deficiencies and Resolutions	37
4.0	RECO	OMMENDATION FOR CERTIFICATION	38

ATTACHMENT A - ANCILLARY SYSTEMS	42
ATTACHMENT B – HARDWARE TEST REPORT	4

1.0 INTRODUCTION

The purpose of this Test Report is to document the procedures that Pro V&V, Inc. followed to perform certification testing during a system modification campaign for the Election Systems & Software (ES&S) Voting System (EVS) 6.0.6.0 (EVS 6.0.6.0) to the requirements set forth for voting systems in the U.S. Election Assistance Commission (EAC) 2005 Voluntary Voting System Guidelines (VVSG), Version 1.0. Certification testing of EVS 6.0.6.0 was performed to ensure the applicable requirements of the EAC VVSG 1.0 and the EAC Testing and Certification Program Manual, Version 2.0 were met. Additionally, all EAC Request for Interpretations (RFI) and Notices of Clarification (NOC) relevant to the system under test were incorporated in the test campaign.

Prior to submitting the voting system for testing, ES&S submitted an application package to the EAC for certification of the EVS 6.0.6.0. The application was accepted by the EAC and the project was assigned the unique Project Number of ESSEVS6060.

The EVS 6.0.6.0 EAC-approved test plan (TP-01-01-ESS-009-01.04), as published on the EAC's website at www.eac.gov, was utilized as the guiding document during test performance. Since test plan approval, and as testing progressed, minor system modifications, such as revised system documentation, were incorporated. This test report reflects all testing completed and details the final versions of all technical documentation and system components and supersedes the approved test plan.

1.1 Description and Overview of EAC Certified System Being Modified

The EAC Certified System that is the baseline for the submitted modification is described in the following subsections. All information presented was derived from the previous Certification Test Report, the EAC Certificate of Conformance and/or the System Overview.

The EVS 6.0.6.0 system is a modification to the previously EAC-certified EVS 6.0.4.0 (EVS 6.0.4.0). The DS450 and DS850 components are modifications of the previously EAC-certified EVS 6.1.0.0 (EVS 6.1.0.0). The following paragraphs provide a brief description of each baselined system. A detailed description of the EVS 6.0.4.0 test campaign is contained in SLI Compliance Report No. ESY-18004-CTR-01. A detailed description of the EVS 6.1.0.0 test campaign is contained in Pro V&V Report No. TR-01-01-ESS-006-01.02. These reports, along with associated test documentation, are available for viewing on the EAC's website at www.eac.gov.

1.1.1 Baseline Certified System

EVS 6.0.4.0

EVS 6.0.4.0 is composed of software applications, central count location devices and polling place devices with accompanying firmware, and COTS hardware and software. EVS 6.0.4.0 is comprised of the following components: ExpressVote Universal Voting System Hardware 1.0 (ExpressVote HW1.0), ExpressVote Universal Voting System Hardware 2.1 (ExpressVote HW2.1); DS200 precinct-based scanner and tabulator (DS200); DS450 high-throughput central

scanner and tabulator (DS450); DS850 high-speed central scanner and tabulator (DS850); ExpressVote XL Full Face Universal Voting System (ExpressVote XL); ExpressTouch Electronic Universal Voting System (ExpressTouch); Electionware Election Management Software (Electionware); ES&S Event Log Service (ELS); and Removable Media Service (RMS).

EVS 6.1.0.0

EVS 6.1.0.0 is composed of software applications, central count location devices and polling place devices with accompanying firmware, and COTS hardware and software. EVS 6.1.0.0 is comprised of the following components: ExpressVote Universal Voting System Hardware 1.0 (ExpressVote HW1.0), ExpressVote Universal Voting System Hardware 2.1 (ExpressVote HW2.1); DS200 precinct-based scanner and tabulator (DS200); DS450 high-throughput central scanner and tabulator (DS450); ExpressVote XL Full Face Universal Voting System (ExpressVote XL); ExpressTouch Electronic Universal Voting System (ExpressTouch); Electionware Election Management Software (Electionware); ES&S Event Log Service (ELS); and Removable Media Service (RMS).

Descriptions of the EVS 6.0.4.0 and EVS 6.1.0.0 system components are provided below:

ExpressVote Hardware 1.0 (ExpressVote HW1.0)

ExpressVote HW1.0 is a hybrid paper-based polling place voting device that provides touch screen vote capture that incorporates the printing of the voter's selections as a cast vote record, to be scanned for tabulation in any one of the ES&S precinct or central scanners.

ExpressVote Hardware 2.1 (ExpressVote HW2.1)

ExpressVote HW2.1 is a hybrid paper-based polling place voting device that provides touch screen vote capture that incorporates the printing of the voter's selections as a cast vote record, and tabulation scanning into a single unit. ExpressVote HW2.1 is capable of operating in either marker or tabulator mode, depending on the configurable mode that is selected in Electionware.

There are two separate versions of ExpressVote HW2.1: version 2.1.0.0 and version 2.1.2.0 (6.4 & 6.8).

DS200 Precinct-based Scanner and Tabulator (DS200)

DS200 is a polling place paper-based voting system, specifically a digital scanner and tabulator that simultaneously scans the front and back of a paper ballot and/or vote summary card in any of four orientations for conversion of voter selection marks to electronic Cast Vote Records (CVR).

DS450 High-Throughput Scanner and Tabulator (DS450)

DS450 is a central scanner and tabulator that simultaneously scans the front and back of a paper ballot and/or vote summary card in any of four orientations for conversion of voter selection marks to electronic Cast Vote Records (CVR).

DS850 High-Speed Scanner and Tabulator (DS850)

DS850 is a central scanner and tabulator that simultaneously scans the front and back of a paper ballot and/or vote summary card in any of four orientations for conversion of voter selection marks to electronic Cast Vote Records (CVR).

Electionware Election Management Software (Electionware)

Electionware election management software is an end-to-end election management software application that provides election definition creation, ballot formation, equipment configuration, result consolidation, adjudication and report creation. Electionware is composed of five software groups: Define, Design, Deliver, Results and Manage.

Express Vote XL Full-Face Universal Voting System (Express Vote XL)

ExpressVote XL is a hybrid paper-based polling place voting device that provides a full-face touchscreen vote capture that incorporates the printing of the voter's selections as a cast vote record, and tabulation scanning into a single unit. ExpressVote XL is capable of operating in either marker or tabulator mode, depending on the configurable mode that is selected in Electionware.

ExpressTouch Electronic Universal Voting System (ExpressTouch)

ExpressTouch is a DRE voting system which supports electronic vote capture for all individuals at the polling place. *Note: This component has been removed for the EVS 6.0.6.0 configuration.*

ES&S Event Log Service (ELS)

ELS monitors and logs users' interactions with the Election Management System. Events that happen when a connection to the database is not available are logged to the Windows Operating System log through the ELS.

Removable Media Service (RMS)

RMS is a utility that runs in the background of the Windows operating system. RMS reads specific information from any attached USB devices so that ES&S applications such as Electionware can use that information for media validation purposes.

1.2 References

- Election Assistance Commission 2005 Voluntary Voting System Guidelines (VVSG) Version 1.0, Volume I, "Voting System Performance Guidelines", and Volume II, "National Certification Testing Guidelines"
- Election Assistance Commission Testing and Certification Program Manual, Version 2.0
- Election Assistance Commission Voting System Test Laboratory Program Manual, Version 2.0

- National Voluntary Laboratory Accreditation Program NIST Handbook 150, 2020 Edition, "NVLAP Procedures and General Requirements (NIST Handbook 150)", dated July 2020
- National Voluntary Laboratory Accreditation Program NIST Handbook 150-22, 2017
 Edition, "Voting System Testing (NIST Handbook 150-22-)", dated July 2017
- United States 107th Congress Help America Vote Act (HAVA) of 2002 (Public Law 107-252), dated October 2002
- Pro V&V, Inc. Quality Assurance Manual, Revision 1.0
- Election Assistance Commission "Approval of Voting System Testing Application Package" letter dated February 12, 2021
- EAC Requests for Interpretation (RFI) and Notices of Clarification (NOC) (listed on www.eac.gov)
- Pro V&V Certification Test Report TR-01-01-ESS-006-01.02
- Certificate of Conformance ES&S EVS 6.1.0.0 and EAC Grant of Certification, ESSEVS6100, dated September 24, 2019
- EAC Certificate of Conformance ES&S EVS 6.0.4.0 and EAC Grant of Certification, ESSEVS6040, dated May 3, 2019
- ES&S Technical Data Package (A listing of the EVS 6.0.6.0 documents submitted for this test campaign is listed in Section 4.5.1 of this Test Report)
- Pro V&V Test Report TR-01-02-ESS-027-01.00, "Election Systems & Software (ES&S) Voting System (EVSFL) 6.0.6.0 Hardware Testing" which includes the following:
 - o NTS Test Report ETR-PR120980, Revision 0, presented in Attachment B, Part 1,
 - o NTS Test Report ITR-PR120980, Revision 0, presented in Attachment B, Part 2,
 - o NTS Test Report TR-PR125496, presented in Attachment B, Part 3,
 - o NTS Test Report ETR-PR120980-00, Revision 0, presented in Attachment B, Part 4
 - NTS Test Report ITR-PR120980-00, Revision 0, presented in Attachment B, Part 5,
 - o NTS Test Report TR-PR120980-1 Revision 1, presented in Attachment A, Part 6,
 - o NTS Test Report TR-PR120980 Revision 2, presented in Attachment A, Part 7

1.3 Terms and Abbreviations

This subsection lists terms and abbreviations relevant to the hardware, the software, or this Test Report.

"ADA" – Americans with Disabilities Act 1990

"BOD" - Ballot on Demand

"CM" – Configuration Management

"COTS" - Commercial Off-The-Shelf

"DISA-STIG" – Defense Information Systems Agency Security Technical Implementation Guide

"EAC" - United States Election Assistance Commission

"ELS" - Election Log Service

"EMS" - Election Management System

"ES&S" – Election Systems & Software

"FCA" - Functional Configuration Audit

"HAVA" – Help America Vote Act

"NOC" - Notice of Clarification

"PCA" – Physical Configuration Audit

"QA" - Quality Assurance

"RMS" - Removable Media Service

"RFI" - Request for Interpretation

"SCAP" - Security Content Automation Protocol

"TDP" - Technical Data Package

"UVC" - Universal Voting Console

"VSTL" – Voting System Test Laboratory

"VVSG" - Voluntary Voting System Guidelines

2.0 CERTIFICATION TEST BACKGROUND

The EVS 6.0.6.0 system is a modification to the previously EAC-certified EVS 6.0.4.0 (EVS 6040). The DS450 and DS850 components are modifications of the previously EAC-certified EVS 6.1.0.0 (EVS 6100). Pro V&V performed an evaluation of results from the previous test

campaigns to determine the scope of testing required for certification of the EVS 6.0.6.0. Based on this evaluation, Pro V&V determined that testing from the previous test campaigns would establish the baseline and that the focus of this test campaign would be on the documented system updates.

2.1 Revision History

The table below details the version history of the EVS 6.0.6.0 System:

Table 2-1. EVS 6.0.6.0 System Revision History

System Version	Certification Type	Baseline System	Certification Number
EVS 6.0.0.0	New System	(Original System)	ESSEVS6000
EVS 6.0.2.0	Modification	EVS 6.0.0.0	ESSEVS6020
EVS 6.0.4.0	Modification	EVS 6.0.2.0	ESSEVS6040
EVS 6.1.0.0	Modification	EVS 6.0.0.0	ESSEVS6100
EVS 6.0.6.0	Modification	EVS 6.0.4.0	ESSEVS6060*

^{*}Upon grant of certification by the EAC

2.2 Scope of Testing

The scope of testing focused on evaluating the modifications detailed in Section 2.2.1.1 of this Test Report. Primarily, these modifications focused on upgrades to the components of the previously certified systems, new hardware configuration options, and the addition of the DS950 high-speed central count scanner and tabulator.

To determine the EVS 6.0.6.0 test requirements, the submitted modifications were evaluated against each section of the EAC VVSG 1.0 to determine the applicable tests to be performed. Based on this assessment, it was determined that multiple areas within the EAC VVSG 1.0 would be evaluated to encompass the required tests.

A breakdown of the areas and associated tests is listed below:

- EAC VVSG 1.0 Volume 1, Section 2: Functional Requirements
 - System Integration Testing
 - Functional Configuration Audit (FCA)
 - Physical Configuration Audit (PCA), including System Loads & Hardening
 - Technical Documentation Package (TDP) Review
 - Accuracy Testing
- EAC VVSG 1.0 Volume 1, Section 3: Usability & Accessibility
 - Usability & Accessibility Testing

- Technical Documentation Package (TDP) Review
- EAC VVSG 1.0 Volume 1, Section 4: Hardware Requirements
 - Technical Documentation Package (TDP) Review

Due to the introduction of the DS950 as a new system component and the submitted modifications to the ExpressVote HW2.1, it was determined that hardware testing would be required. The full suite of hardware electrical testing and all applicable environmental tests for the DS950 as well as select electrical tests for the modified ExpressVote HW2.1 was successfully performed as part of Test Report TR-01-02-ESS-027-01.00, "Election Systems & Software (ES&S) Voting System (EVSFL) 6.0.6.0 Hardware Testing". The Pro V&V test report and associated hardware test reports of this testing were submitted to the EAC for evaluation and approved for reuse in this test campaign.

- EAC VVSG 1.0 Volume 1, Section 5: Software Requirements
 - Source Code Review, Compliance Build, Trusted Build, and Build Document Review
 - Technical Documentation Package (TDP) Review
 - Functional Configuration Audit (FCA)
- EAC VVSG 1.0 Volume 1, Section 7: Security Requirements
 - Security Testing
 - Technical Documentation Package (TDP) Review

Note: Section 6 (Telecommunications Requirements) is not applicable to this test campaign. Sections 8 (Quality Assurance Requirements) and 9 (Configuration Management Requirements) were reviewed in a previous test campaign and are not impacted by the submitted modifications.

2.2.1 Modification Overview

EVS 6.0.6.0 is a modified voting system configuration that includes upgrades to the components of the baselined systems, new hardware configuration options, and modifications to existing components.

2.2.1.1 Detailed List of Changes

The list below includes specific changes between the current EVS 6.0.6.0 and the baseline of the EVS 6.0.4.0, as taken from the ES&S Voting System 6.0.6.0 System Change Notes:

HARDWARE CONFIGURATION CHANGES

New Hardware

- DS950 High-Speed Scanner and Tabulator (DS950). The DS950 is a central scanner and tabulator that simultaneously scans the front and back of a paper ballot and/or vote summary card in any of four orientations for conversion of voter selection marks to electronic Cast Vote Records (CVR).
- USB Flash Drives (USB 3.0):
 - Introduced modernized USB 3.0 capabilities (4GB, 8GB, 16GB, and 32GB).
 - Introduced a flash drive with high capacity for central count results export capability (256GB)

New Configuration Options

- ExpressVote Dual Express Cart. The Dual Express Cart is a rolling cart with four locking caster wheels. It is capable of holding up to two ExpressVote units securely in place. One unit is positioned for standing voters while the other is ADA-compliant to accommodate a seated voter. Each of the stations on this cart include deployable privacy screens.
- ExpressVote Ben Franklin Voting Booth. The ExpressVote Ben Franklin Booth is a
 convenient ADA-compliant way to deploy the ExpressVote for use as marker. The
 voting booth can be positioned to accommodate both standing and seated voters.
- DS200 Ballot Trolley. The DS200 ballot trolley is a convenient and secure way to transport scanned ballots after the close of voting. The ballot trolley is designed to be used with the collapsible ballot box configuration.
- DS200 Ballot Tote Bag. The DS200 ballot tote bag allows secure transportation of scanned ballots after the close of voting. The ballot tote bag is designed to be used with the plastic ballot box configuration.

• Hardware Modifications

- ExpressVote HW2.1: updated the following components to replace end-of-life parts:
 - Main battery pack
 - CMOS battery

SOFTWARE/FIRMWARE CHANGES

Cross-Product Changes

Operating System

Upgraded the operating system from Microsoft Windows 7 to Microsoft Windows 10 Enterprise LTSC and from Microsoft Windows Server 2008 R2 to Microsoft Windows Server 2016. This upgrade moves the voting system to a 64-bit architecture.

Impacted products: Electionware

Dual Factor Authentication

Implemented YubiKey USB keys for dual factor authentication (optional).

Impacted products:

Election Management System

Increased RAM Potential

Provided the option for increased physical RAM on the EMS in the client, server and/or standalone configurations (optional).

Impacted products:

Election Management System

Arial fonts

Included the recommended Arial fonts, which allows states to have better flexibility for ballot/election layout. This font is optional and is obtained via customer purchase.

Impacted products:

- Election Management System
- Add Option to Present Voter Instructions to All Voters

Provide a configurable option to present all voters with voting instructions (on-screen and audio) at the beginning of each ExpressVote vote session in the voter-selected language.

Impacted products:

- Electionware
- ExpressVote HW1.0
- ExpressVote HW2.1
- Add Option to Present Election Name, Date, and Ballot Style to All Voters

Provide a configurable option to the Election Name, Election Date, and Ballot Style to voter instructions (on-screen and audio) that are available to the voter at the beginning of each vote session or on-demand when the Help feature is invoked.

Impacted products:

- Electionware
- ExpressVote HW1.0
- ExpressVote HW2.1
- Add option to always front eject cards for review on ExpressVote Tabulator

Provide configurable option for the ExpressVote Tabulator to eject the printed card to all voters for review before casting.

	Impacted products:
	— Electionware
	- ExpressVote HW2.1
•	Synchronization
	Incremented firmware version to remain synchronized with common code stack changes.
	Impacted products:
	— DS450
	— DS850
•	New USB Flash Drives
	Added support for new USB flash drives (4GB, 8GB, 16GB, and 32GB).
	Impacted products:
	 All products
•	Windows 10 Flash Drives
	Added support for exporting files on a USB flash drive formatted on Windows 10.
	Impacted products:
	 All products
•	Imprinted Ballots
	Enhanced the imprinted ballot number with the ability to include the last four digits of the machine serial number. Impacted products:
	- DS450
	- D\$850

- D\$850
- Credentials

Changed log in credentials so all central count equipment uses the same username and password rather than requiring different user credentials for each central count model.

Impacted products:

- DS450
- DS850

DS200

- Write-in Snippets
 - On the DS200 results tape the write in snippets are all grouped together regardless of precinct. The Snippets should be sorted on the tape by precinct.

• Write-in Support

Revised the Write-In Review report to suppress contests with no entered write-in votes. This will save space on the report and avoid wasting report tape.

Security

Integrated support for Security CF Cards.

DS450

Threshold Settings

— Set the DS450 black threshold default setting to 135 per engineering recommendation.

Electionware

• Performance Improvement

 Migrated Electionware from a 32-bit to a 64-bit application. This allows increased memory allocation and improves system performance.

• Performance Improvement

 Provided an additional internal Postgres system logging message to enhance the security and performance of the database. This additional logging is included within the internal Postgres logging for analytical, internal traceability and allows for further indexing for added performance. Shortened the ballot finalization process in Touch Screen Ballot.

Adjudication

 Provided an additional user logging message to enhance the transparency and security of the database. This additional logging is included within the Reporting module to assist users during ballot adjudication.

Security

 Updated user rights to require system administrator credentials to access functionality to clear results media.

Exports

Updated the Enhanced XML export file to handle Party Preference contests.

Navigator

 Updated the Reporting module Load Results Navigator, requiring the user to manually refresh for updates.

• Write-In Snippets

 Enhanced ExpressVote and ExpressVote XL write-in snippet loading and display in the Reporting module.

Event Logging Service

64-bit Architecture

Convert Event Log Service to the new 64-bit architecture.

ExpressVote Universal Voting System, HW1.0

- Incorrect Copyright Date on Splash Screen
 - Included the sysload.bmp file on the USB update application in order to properly update the copyright date.

Express Vote Universal Voting System, HW2.1

- Audit Log
 - Addressed a scenario where a log file entry is written to the log file in the USB media before the unit password has been entered.
- Application Update
 - Addressed an issue that required re-entry of the serial number when doing application updates.

ExpressVote XL Full-Face Universal Voting System

- Ballot Activation
 - Enhanced firmware so customers can use ExpressVote XL activation cards preprinted with a designated party barcode.
- Polls Close Process
 - Enhanced firmware to prevent ExpressVote XL from automatically printing results reports at poll closing unless the poll worker inserts the removable collection media or manually enters an override code. This enhancement is to encourage best practices by reducing the opportunity to remove the media before the poll collection process is complete.
- Screen Calibration
 - Overall improvements to the screen calibration feature to address feedback from customer sites and field service technicians. Added a screen calibration test utility to the admin menu.
- L&A Test Data checks
 - Added additional checks to identify and remove test data from logic and accuracy testing on the election media.
- Access code required to silence media door alarm
 - Added an access code challenge to silence the alert when the media door is opened in an unauthorized manner.
- Security
 - Improved device security by updating handling of cards that are the wrong length to require poll worker intervention.

Removable Media Service

- 64-bit Architecture
 - Convert Removable Media Service to the new 64-bit architecture.

No changes were submitted by ES&S for evaluation after the approval of the Final Test Plan.

2.2.2 Block Diagram

Figure 1-1 illustrates the end-to-end functionality of EVS 6.0.6.0. As stated in the EVS 6.0.6.0 technical documentation, in order to fully demonstrate all supported functionality, multiple configurations are required. These configurations are depicted in Figures 1-1, 1-2, 1-3, and 1-4. *Reference the System Overview for detailed information*.

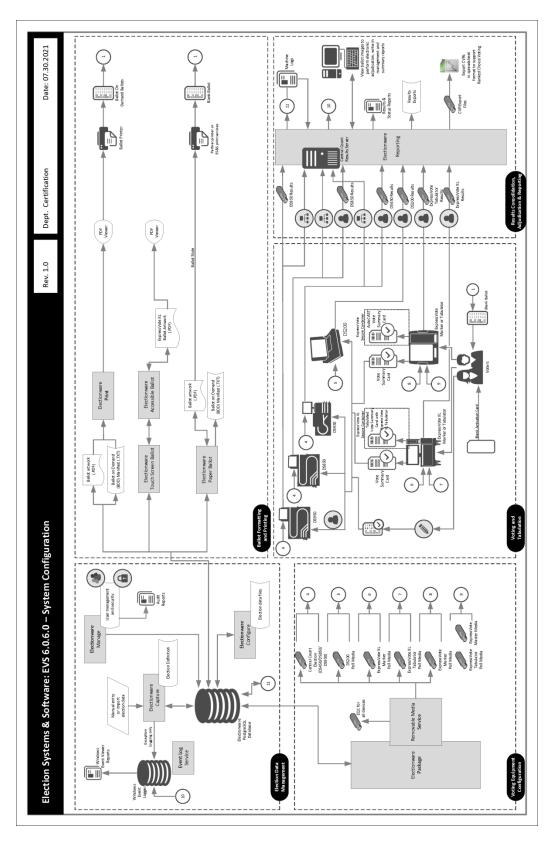


Figure 1-1. EVS 6.0.6.0 System End-to-End Functionality Overview

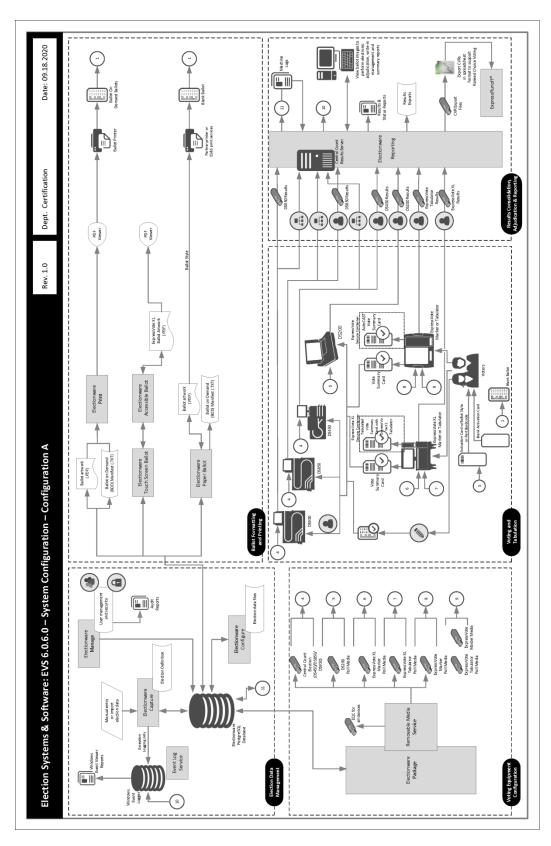


Figure 1-2. EVS 6.0.6.0 Configuration A Overview

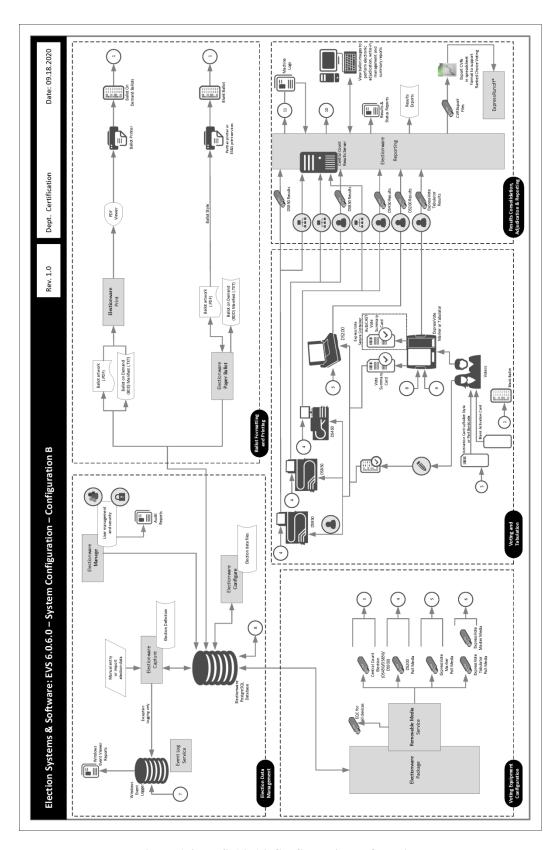


Figure 1-3. EVS 6.0.6.0 Configuration B Overview

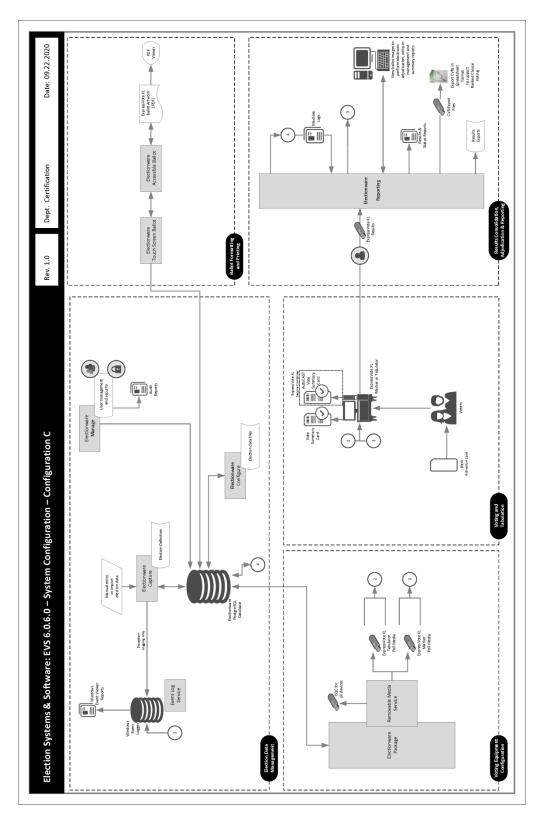


Figure 1-4. EVS 6.0.6.0 Configuration C Overview

2.2.3 Supported Functionality

The EVS 6.0.6.0 supports the following voting variations:

- General Election
- Closed Primary
- Open Primary
- Early Voting
- Partisan/Non-Partisan Offices
- Write-In Voting
- Split Precincts
- Vote for N of M
- Ballot Rotation
- Provisional or Challenged Ballots
- Straight Party Voting
- Cross-party Endorsement

2.2.4 Supported Languages

The following languages are supported by EVS 6.0.6.0:

- English
- Spanish
- Chinese
- Korean
- Japanese
- Hindi
- Bengali
- Vietnamese
- Tagalog
- Creole
- Russian
- French
- Gujarati (one configuration only)
- Punjabi (one configuration only)

Support for all stated languages was verified; however, only English and Spanish language ballots were cast during the performance of functional testing. Additionally, one character based language (Chinese) was tested during System Integration Testing.

For the character-based language, the ballot was created by Pro V&V and voted utilizing both paper ballots and ADA voting devices along with all applicable peripherals.

2.2.5 System Limits

The system limits that were verified during testing to be supported by the EVS 6.0.6.0 are provided in the table below.

Table 2-2. EVS 6.0.6.0 System Limits

System Characteristic	Boundary or Limitation	Limiting System Component
Max. precincts allowed in an election	9,900	Electionware
Max. candidates allowed per election	10,000	Electionware
Max. contests allowed in an election	10,000	Electionware
Max. contests allowed per ballot style	500 or # of positions on ballot	N/A
Max. candidates (ballot choices) allowed per contest	230	Electionware
Max. number of parties allowed	General election: 75 Primary election: 30 (including nonpartisan party)	Electionware
Max. 'vote for' per contest	230	Electionware
Ballot formats	All paper ballots used in an election must be the same length. Votable paper ballots must contain the same number of rows	Ballot scanning equipment
Max. Ballot Styles	15,000	Electionware
Max. ballots per batch	1,500	DS450/DS850/DS950
Max. precinct types/groups	25 (arbitrary)	Electionware
Max. precincts of a given type	250 (arbitrary)	Electionware
Max. reporting groups	13	Electionware

Additionally, the following EVS 6.0.6.0 component limitations have been identified:

ExpressVote Limitations

1. ExpressVote capacities exceed all documented limitations for the ES&S election management, vote tabulation and reporting system. For this reason, Election Management

System and ballot tabulator limitations define the boundaries and capabilities of the ExpressVote system as the maximum capacities of the ExpressVote are never approached during testing.

ExpressVote XL Limitations

- ExpressVote XL capacities exceed all documented limitations for the ES&S election management, vote tabulation and reporting system. For this reason, Election Management System and ballot tabulator limitations define the boundaries and capabilities of the ExpressVote XL system as the maximum capacities of the ExpressVote XL are never approached during testing.
- 2. ExpressVote XL does not offer open primary support based on the ES&S definition of Open Primary, which is the ability to select a party and vote based on that party.
- 3. Express Vote XL does not support Massachusetts Group Vote.
- 4. ExpressVote XL does not support Universal Primary Contest.
- 5. ExpressVote XL does not support Reviewer or Judges Initials boxes.
- 6. In a General election, one ExpressVote XL screen can hold 32 party columns if set up as columns or 16 party rows if set up as rows.
- 7. Express Vote and Express Vote XL do not support Team Write-In.
- 8. ExpressVote XL does not support multi-card ballots.

Electionware Limitations

- Electionware software field limits were calculated based on an average character width for ballot and report elements. Some uses and conditions, such as magnified ballot views or combining elements on printed media or ballot displays, may result in field limits (and associated warnings) lower than those listed. Check printed media and displays before finalizing the election.
- 2. Electionware Export Ballot Images function is limited to 250 districts per export.
- 3. Electionware supports the language special characters listed in the System Overview document. Language special characters other than those on this list may not appear properly when viewed on equipment displays or reports.
- 4. The Straight Party feature must not be used in conjunction with the Multiple Target Cross Endorsement features.

Electionware Paper Ballot Limitations

1. The paper ballot code channel, which is the series of black boxes that appear between the timing track and ballot contents, limits the number of available ballot variations depending on how a jurisdiction uses this code to differentiate ballots. The code can be used to differentiate ballots using three different fields defined as: Sequence (available codes 1-16,300), Type (available codes 1-30) or Split (available codes 1-18).

- 2. For paper ballots, if Sequence is used as a ballot style ID, it must be unique election-wide and the Split code will always be 1. In this case the practical style limit would be 16,300.
- 3. The ExpressVote activation card has a ballot ID consisting of three different fields defined as: Sequence (available codes 1-16,300), Type (available codes 1-30) or Split (available codes 1-18).
- 4. Grid Portrait and Grid Landscape ballot types are New York specific and not for general use.

DS200 Limitations

- 1. The DS200 configured for an early vote station does not support precinct level results reporting. An election summary report of tabulated vote totals is supported.
- 2. The DS200 storage limitation for write-in ballot images is 3,600 images. Each ballot image includes a single ballot face, or one side of one page.
- 3. Write-in image review requires a minimum 1GB of onboard RAM.
- 4. To successfully use the write-in report, ballots must span three or more vertical columns. If the column is greater than 1/3 of the ballot width (two columns or less), the write-in image will be too wide to print on the tabulator report tape.

2.2.6 **VVSG**

EVS 6.0.6.0 was evaluated against the relevant requirements contained in the EAC VVSG 1.0. To evaluate the EVS 6.0.6.0 test requirements, the submitted modifications were evaluated against each section of the EAC VVSG 1.0 to determine the applicable tests to be performed. Additionally, all requirements that were excluded from the previous test campaign (EVS 6.0.4.0) were also deemed not applicable to this test campaign. The submitted modifications did not require the evaluation of any requirements that were not included in the baseline system.

2.2.7 **RFIs**

There are no RFIs released by the EAC as of the date of this Test Report that pertain to this test campaign that were not in effect at the time of the baseline system certification.

2.2.8 NOCs

There are no NOCs released by the EAC as of the date of this Test Report that pertain to this test campaign that were not in effect at the time of the baseline system certification.

3.0 TEST FINDINGS AND RECOMMENDATIONS

EVS 6.0.6.0 was evaluated against the relevant requirements contained in the EAC 2005 VVSG, Volumes I and II. The focus of this test campaign was on the modifications to the voting system configuration that included upgrades to the components of the baselined system. The summary findings and recommendations for each area of testing are provided in the following sections.

3.1 Summary Findings and Recommendation

Summary findings for the System Level Testing (System Integration Testing, Accuracy, and Limited FCA), PCA, and Source Code Review are detailed in the relevant sections of this report. In addition to these areas of testing, a TDP Review was performed, as described below.

Technical Documentation Package (TDP) Review

In order to determine compliance of the modified TDP documents with the EAC VVSG 1.0, a limited TDP review was conducted. This review focused on TDP documents that have been modified since the certification of the baseline system. The review consisted of a compliance review to verify that each regulatory, state, or manufacturer-stated requirement had been met based on the context of each requirement.

Results of the review of each document were entered on the TDP Review Checklist and reported to the manufacturer for disposition of any anomalies. This process was ongoing until all anomalies were resolved. Any revised documents during the TDP review process were compared with the previous document revision to determine changes made, and the document was rereviewed to determine whether subject requirements had been met. A listing of all documents contained in the EVS 6.0.6.0 TDP is provided in Table 3-1.

Table 3-1. EVS 6.0.6.0 TDP Documents

Document ID	Description	Revision		
00_Preface				
ESSSYS_6'0'6'0_L_Requirements Matrix_QA	Requirements of the VVSG 1.0 Trace to Vendor Testing	1.0		
ESSSYS_6'0'6'0_L_Requirements Matrix_TDP	Requirements of the VVSG 1.0 Trace to TDP	1.0		
	01_System Overview			
ESSSYS_6'0'6'0_D_SysOvr	ES&S Voting System 6.0.6.0 System Overview	1.2		
02_Sy	ystem Functionality Description			
ESSSYS_6'0'6'0_D_SFD	ES&S Voting System 6.0.6.0 System Functionality Description	1.0		
03_5	System Hardware Specification			
DS200_1'2_SPC_HWSpec	DS200 Hardware Specification, Hardware Revision 1.2	3.6		
DS200_1'3_SPC_HWSpec	DS200 Hardware Specification, Hardware Revision 1.3	4.8		
DS450_1'0_SPC_HWSpec	DS450 Hardware Specification, Hardware Revision 1.0	1.10		
DS850_1'0_SPC_HWSpec	DS850 Hardware Specification, Hardware Revision 1.0	1.10		
DS950_1'0_SPC_HWSpec	DS950 Hardware Specification, Hardware Revision 1.0	1.0		

Table 3-1. EVS 6.0.6.0 TDP Documents (continued)

Document ID	Description	Revision
EVOTE_1'0_SPC_HWSpec	ExpressVote Hardware Specification, Hardware Revision 1.0	3.12
EVOTE_2'1_SPC_HWSpec	ExpressVote Hardware Specification, Hardware Revision 2.1	1.5
EVOTEXL_1'0_SPC_HWSpec	ExpressVote XL Hardware Specification, Hardware Revision 1.0	1.3
03_System Hard	dware Specification – Approved Parts List	
DS200_1'2_L_APL	Approved Parts List: DS200 HW1.2	1.1
DS200_1'3_L_APL	Approved Parts List: DS200 HW 1.3	1.6
DS450_1'0_L_APL	Approved Parts List: DS450 HW 1.0	1.4
DS850_1'0_L_APL	Approved Parts List: DS850 HW 1.0	1.4
DS950_1'0_L_APL	Approved Parts List: DS950 HW 1.0	1.0
EVOTE_1'0_L_APL	Approved Parts List: ExpressVote HW 1.0	2.3
EVOTE_2'1_L_APL	Approved Parts List: ExpressVote HW 2.1	2.7
EVOTEXL_1'0_L_APL	Approved Parts List: ExpressVote XL HW Rev 1.0	1.3
04_Sa	ftware Design and Specification	
DS200_2'21'0'0_SDS	DS200 - Software Design Specification	1.0
DS450_3'5'0'0_SDS	DS450 - Software Design Specification	1.0
DS850_3'5'0'0_SDS	DS850 - Software Design Specification	1.0
DS950_3'5'0'0_SDS	DS950 - Software Design Specification	1.1
ELS_2'0'0'0_SDS	Event Log Service – Software Design Specification	1.1
EVOTE_1'5'4'0_SDS	ExpressVote 1.0 - Software Design Specification	1.0
EVOTE_2'6'0'0_SDS	ExpressVote 2.1 - Software Design Specification	1.0
EVOTEXL_1'3'0'0_SDS	ExpressVote XL – Software Design Specification	1.0
ESSSYS_1'0_P_CodingStandards	Coding Standards	1.6
ESSSYS_1'0_P_SysDevProgram	System Development Program	2.1
ESSSYS_6'0'6'0_SPC_LicenseAg reements	License Agreements for Procured Software	1.0
EWARE_5'0'6'0_SDS	Electionware - Software Design Specification	1.0
EWARE_99'3_D_PostGreSQLDe scriptions_EVS6060	PostGre SQL Descriptions EVS6060	
EWARE_99'5_D_XMLDiagrams _EVS6060	XML Diagrams EVS6060	

Table 3-1. EVS 6.0.6.0 TDP Documents (continued)

Document ID	Description	Revision
EWARE_99'6_D_MediaContents 6060	Media Contents 6060	
05_System Test and Verification		
ESSSYS_6'0'6'0_D_TestPlan	ES&S Voting System 6.0.6.0 System Test Plan	1.0
DS200_1'3_D_CIFRpt.pdf	Usability Test Report: DS200 Precinct Ballot Scanner	
EVOTE_1'0_D_CIFRpt.pdf	Usability Test Report: ExpressVote Universal Voting System	
EVOTE_2'1_D_CIFRpt.pdf	Usability Test Report: ExpressVote Universal Voting System	
EVOTEXL_1'0_D_CIFRpt.pdf	Usability Test Report: ExpressVote XL Full-Faced Universal Voting System	
ESSSYS_6'0'6'0_Cert_TC_PreCe rt	Certification Test Cases ES&S Voting System 6.0.6.0	1.0
ESSSYS_6'0'6'0_QA_TC_FallThr u	QA Test Cases for Fall Thru ES&S Voting System 6.0.6.0	1.0
ESSSYS_6'0'6'0_QA_TC_Integra tion	QA Test Cases for Integration ES&S Voting System 6.0.6.0	1.1
06_	_System Security Specification	
ESSSYS_6'0'6'0_SPC_ClientWor kstationSetupConfigGuide	EMS Client Workstation Secure Setup & Configuration Guide ES&S Voting System 6.0.6.0	1.0
ESSSYS_6'0'6'0_SPC_EMSServe rSetupConfigGuide	EMS Server Secure Setup & Configuration Guide ES&S Voting System 6.0.6.0	1.0
ESSSYS_6'0'6'0_SPC_SecBestPr act	Best Practices for Physically Securing ES&S Equipment ES&S Voting System 6.0.6.0	1.1
ESSSYS_6'0'6'0_SPC_SecuritySc riptDesc	Security Script Description ES&S Voting System 6.0.6.0	1.0
ESSSYS_6'0'6'0_SPC_Standalone WorkstationSetupConfigGuide	EMS Standalone Workstation Secure Setup & Configuration Guide ES&S Voting System 6.0.6.0	1.0
ESSSYS_6'0'6'0_SPC_SystemSec urity	Voting System Security Specification	1.0
ESSSYS_6'0'6'0_D_VerificationP ack	Verification Pack	n/a
ESSSYS_6'0'6'0_D_VerProc_DS 200	Verification Procedure: DS200 Precinct Scanner and Tabulator	1.4
ESSSYS_6'0'6'0_D_VerProc_DS 450	Verification Procedure: DS450 High- Throughput Scanner & Tabulator	1.4
ESSSYS_6'0'6'0_D_VerProc_DS 850	Verification Procedure: DS850 High-Speed Scanner & Tabulator	1.4
ESSSYS_6'0'6'0_D_VerProc_DS 950	Verification Procedure: DS950 High-Speed Scanner and Tabulator	1.4
ESSSYS_6'0'6'0_D_VerProc_EM S	Verification Procedure: Election Management System	1.3

Table 3-1. EVS 6.0.6.0 TDP Documents (continued)

Document ID	Description	Revision		
ESSSYS_6'0'6'0_D_VerProc_EV	Verification Procedure: ExpressVote Hardware	1.4		
OTE_HW1'0	1.0	1.4		
ESSSYS_6'0'6'0_D_VerProc_EV	Verification Procedure: ExpressVote Hardware	1.3		
OTE_HW2'1	2.1	1.5		
ESSSYS_6'0'6'0_D_VerProc_EV	Verification Procedure: ExpressVote XL	1.3		
OTEXL	Verification Frocedure. Express vote AL	1.5		
ESSSYS_6'0'6'0_D_VerProc_Ver	Verification Procedure: Verification PC Setup	1.1		
ificationPCSetup				
06	System Security Specification 02 ValidationFileLists			
DS200_2'21_L_ValFileList	Validation File List: DS200	1.0		
DS450_3'5_L_ValFileList	Validation File List: DS450	1.3		
DS850_3'5_L_ValFileList	Validation File List: DS850	1.2		
DS950_3'5_L_ValFileList	Validation File List: DS950	1.3		
EMS_5'0_L_ValFileList	Validation File List: Election Management	1.3		
EWIS_5 U_L_ vairileList	System System	1.5		
EVOTE 1'5 I VolEiloList	Validation File List: ExpressVote HW1.0	1.4		
EVOTE_1'5_L_ValFileList EVOTE_2'6_L_ValFileList	•			
	Validation File List: ExpressVote HW2.1 Validation File List: ExpressVote HW1.0	1.0		
EVOTEP_1'5_L_ValFileList	Previewer	1.0		
EVOTEP_2'6_L_ValFileList	Validation File List: ExpressVote HW2.1	1.0		
EVOTEP_20_L_vairileList	Previewer	1.0		
EVOTEXL_1'3_L_ValFileList		1.4		
EVOTEAL_13_L_VairileList	Validation File List: ExpressVote XL	1.4		
06 System Security Specification				
	10_BuildProcedures			
ESSSYS_6'0'6'0_BP_CSVMTrust	Build Procedure: Central Scanners (CS)	1.1		
edBuild1	Trusted Build 1			
ESSSYS_6'0'6'0_BP_DS200VMT	Build Procedure: DS200 Precinct Scanner &	1.1		
rustedBuild1	Tabulator Trusted Build 1			
ESSSYS_6'0'6'0_BP_EMSVMTr	Build Procedure: Election Management System	1.1		
ustedBuild1	Trusted Build 1			
ESSSYS_6'0'6'0_BP_ExpressVot	Build Procedure: ExpressVoteUVS-v1 and	1.1		
eUVS-v1TrustedBuild1	ExpressVoteUVS-v1 Previewer Trusted Build 1			
ESSSYS_6'0'6'0_BP_ExpressVot	Build Procedure: ExpressVoteUVS-v2 and	1.1		
eUVS-v2TrustedBuild1	ExpressVoteUVS-v2 Previewer Trusted Build 1			
ESSSYS_6'0'6'0_BP_XTXLVMT	Build Procedure: ExpressVoteXL	1.1		
rustedBuild1	Trusted Build 1			
ESSSYS_6'0'6'0A1_BP_EMSBuil	Build Environment Construction, EMS,	1.1		
dEnvironment	Addendum 1			
07_System Operations Procedures				
D0200 2 21 0 0 COD	DS200 Operator's Guide	1.0		
DS200_2'21'0'0_SOP	Firmware Version 2.21.0.0	1.0		
Date delate acc	DS450 Operator's Guide	1.0		
DS450_3'5'0'0_SOP	Firmware Version 3.5.0.0	1.0		
		l		

Table 3-1. EVS 6.0.6.0 TDP Documents (continued)

Document ID	Description	Revision	
DS850_3'5'0'0_SOP	DS850 Operator's Guide	1.1	
D5050_5500_501	Firmware Version 3.5.0.0	1.1	
DS950_3'5'0'0_SOP	DS950 Operator's Guide	1.0	
DB730_3 3 0 0_BO1	Firmware Version 3.5.0.0	1.0	
ELS_2'0'0'0_SOP	EVS Event Log Service User's Guide	1.0	
EBS_2 0 0 0_501	Software Version 2.0.0.0	1.0	
	ExpressVote Operator's Guide		
EVOTE_1'5'4'0_SOP_HW1'0	Hardware Version 1.0	1.2	
	Firmware Version 1.5.4.0		
	ExpressVote Operator's Guide		
EVOTE_2'6'0'0_SOP_HW2'1	Hardware Version 2.1	1.2	
	Firmware Version 2.6.0.0		
EVOTEXL_1'3'0'0_SOP	ExpressVote XL Operator's Guide	1.1	
EVOTEXE_1300_301	Firmware Version 1.3.0.0	1.1	
EWARE_5'0'6'0_SOP_01Admin	Electionware Vol. I: Administrator Guide	1.0	
EWARE_3000_SOF_01Adillill	Software Version 5.0.6.0	1.0	
EWARE SIGISIO COR OOD STORE	Electionware Vol. II: Define User Guide	1.0	
EWARE_5'0'6'0_SOP_02Define	Software Version 5.0.6.0	1.0	
ENABL CIOICIO COD 02D :	Electionware Vol. III: Design User Guide	1.0	
EWARE_5'0'6'0_SOP_03Design	Software Version 5.0.6.0	1.0	
EMADE GOIGO COD OAD 1:	Electionware Vol. IV: Deliver User Guide	1.0	
EWARE_5'0'6'0_SOP_04Deliver	Software Version 5.0.6.0	1.0	
ENVADE SIGISIO COD OCD 1	Electionware Vol. V: Results User Guide	1.0	
EWARE_5'0'6'0_SOP_05Results	Software Version 5.0.6.0	1.0	
EWARE_5'0'6'0_SOP_06Append	Electionware Vol. VI: Appendices	1.0	
ices	Software Version 5.0.6.0	1.0	
08_System Maintenance Manuals			
	DS200 Maintenance Manual Firmware Version		
DS200_2'21'0'0_SMM	2.21.0.0	1.0	
	DS450 Maintenance Manual Firmware Version		
DS450_3'5'0'0_SMM	3.5.0.0	1.0	
	DS850 Maintenance Manual Firmware Version		
DS850_3'5'0'0_SMM	3.5.0.0	1.0	
	DS950 Maintenance Manual Firmware Version		
DS950_3'5'0'0_SMM	3.5.0.0	1.0	
	ExpressVote Maintenance Manual Firmware		
EVOTE_1'5'4'0_SMM_HW1'0	Version 1.5.4.0, Hardware Version 1.0	1.0	
	ExpressVote Maintenance Manual		
EVOTE_2'6'0'0_SMM_HW2'1	Firmware Version 2.6.0.0, Hardware Version	1.0	
	2.1	1.0	
	ExpressVote XL Maintenance Manual		
EVOTEXL_1'3'0'0_SMM	Firmware Version 1.3.0.0	1.0	
09_Personnel Deployment and Training			
		1.0	
ESSSYS_1'0_P_TrainingProgram	Personnel Deployment and Training Program	1.3	

Table 3-1. EVS 6.0.6.0 TDP Documents (continued)

Document ID	Description	Revision
10_Configuration Management Plan		
ESSSYS_1'0_P_CMProgram	Configuration Management Program	1.8
ESSSYS_1'0_P_TDProgram	Technical Documentation Program	1.5
11_QA Program		
ESSSYS_1'0_P_MNFQAProgra m	Manufacturing Quality Assurance Program	1.11
ESSSYS_6'0'6'0_P_SWQAProgra m	Software Quality Assurance Program	1.0
12_System Change Notes		
ESSSYS_6'0'6'0_D_ChangeNotes	System Change Notes ES&S Voting System 6.0.6.0	1.4
ESSSYS_6'0'6'0_D_ChangeNotes _QA	System Change Notes w/ QA Test Notes ES& S Voting System 6.0.6.0	1.1
13_Attachments		
BPG_1'0_SOP	Ballot Production Guide for EVS	3.6

3.1.1 Source Code Review

Pro V&V reviewed the submitted source code to the EAC VVSG 1.0 and the manufacturer-submitted coding standards. Prior to initiating the software review, Pro V&V verified that the submitted documentation is sufficient to enable: (1) a review of the source code and (2) Pro V&V to design and conduct tests at every level of the software structure to verify that design specifications and performance guidelines are met.

A combination of Automated Source Code Review and Manual Source Code Review methods were used to review the changes in the source code from the previously certified EVS 6.0.4.0 and EVS 6.1.0.0 voting systems. In addition, 10% of the source code comments were manually reviewed.

Summary Findings

- <u>Automated Source Code Review</u>: The Automated Source Code Review was performed during the EVS 6.0.6.0 Compliance and Trusted Builds. No source code issues were found during the Automated Source Code review.
- Manual Source Code Review: The Manual Source Code review was performed on 10% of the comments for compliance to VVSG Volume Section 5.2.7. No source code issues were found during the Manual Source Code review.
- <u>Compliance Build</u>: The compliance build was performed following the compliance review. Once the compliance review was performed and the source was deemed stable enough to

proceed with testing, the source code and all additional packages were compiled into a Compliance Build.

<u>Trusted Build</u>: The trusted build consisted of inspecting customer submitted source code, COTS, and third-party software products and combining them to create the executable code. This inspection followed the documented process from the "United States Election Assistance Commission Voting System Test Laboratory Program Manual" Section 5.5 – 5.7. Performance of the trusted build includes the build documentation review. The Trusted Build was performed following the completion of the Functional Configuration Audit.

3.1.2 Physical Configuration Audit (PCA)

The Physical Configuration Audit (PCA) compares the voting system components submitted for qualification to the manufacturer's technical documentation, and included the following activities:

- Establish a configuration baseline of software and hardware to be tested; confirm whether manufacturer's documentation is sufficient for the user to install, validate, operate, and maintain the voting system
- Verify software conforms to the manufacturer's specifications; inspect all records of manufacturer's release control system; if changes have been made to the baseline version, verify manufacturer's engineering and test data are for the software version submitted for certification
- If the hardware is non-COTS, Pro V&V reviewed drawings, specifications, technical data, and test data associated with system hardware to establish a system hardware baseline associated with the software baseline
- Review manufacturer's documents of user acceptance test procedures and data against system's functional specifications; resolve any discrepancy or inadequacy in manufacturer's plan or data prior to beginning system integration functional and performance tests
- Subsequent changes to baseline software configuration made during testing, as well as system hardware changes that may produce a change in software operation are subject to reexamination

Summary Findings

During execution of the PCA, the components of the EVS 6.0.6.0 system were documented by component name, model, serial number, major component, and any other relevant information needed to identify the component. For COTS equipment, every effort was made to verify that the COTS equipment had not been modified for use. Additionally, each technical document submitted in the TDP was recorded by document name, description, document number, revision number, and date of release. At the conclusion of the test campaign, test personnel verified that any changes made to the software, hardware, or documentation during the test process were fully and properly documented.

3.1.3 System Level Testing

System Level Testing was performed to evaluate the complete system. This testing included all proprietary components and COTS components (software, hardware, and peripherals), as well as the Ancillary Systems detailed in Attachment A. Although not part of the system under test, the Ancillary Devices were used during the test campaign to support testing. During test performance, the system was configured exactly as it would for normal field use per the procedures detailed in the EVS 6.0.6.0 technical documentation. This included connecting all supporting equipment and peripherals including ballot boxes, voting booths (regular and accessible), and any physical security equipment such as locks and ties.

System Level Testing included the evaluations of the following test areas: Functional Configuration Audit (FCA), Accuracy Test, Volume and Stress Testing, System Integration Tests, and Security Review.

All functional modifications submitted in this release that have not been evaluated in a previously tested and approved EAC-certified system that are included in the listed Cross-Products Changes as well as for each of the following individual components were evaluated during System Level Testing: DS200, DS450, DS850, ExpressVote HW1.0, ExpressVote HW2.1, and ExpressVote XL. Additionally, modifications submitted for Electionware, Event Logging Service, and Removable Media Service were evaluated during this area of testing. The full functionality of the DS950 was assessed during System Level Testing, as it is a new components for this configuration.

For software system tests, the tests were designed according to the stated design objective without consideration of its functional specification. The system level hardware and software test cases were prepared independently to assess the response of the hardware and software to a range of conditions. Pro V&V reviewed the manufacturer's program analysis, documentation, and module test case design and evaluated the test cases for each module with respect to flow control parameters and entry/exit data.

3.1.3.1 Functional Configuration Audit (FCA)

The Functional Configuration Audit (FCA) encompasses an examination of manufacturer's tests, and the conduct of additional tests, to verify that the system hardware and software perform all the functions described in the manufacturer's documentation submitted in the TDP. The FCA for this test campaign included an assessment of the submitted modifications and included inputs of both normal and abnormal data during test performance. This evaluation utilized baseline test cases as well as specifically designed test cases and included predefined election definitions for the input data.

In addition to functioning according to the manufacturer's documentation, tests were conducted to ensure all applicable EAC VVSG 1.0 requirements were met.

Summary Findings

All functional tests were successfully executed. Regression testing was performed as needed to verify all noted deficiencies were successfully addressed.

3.1.3.2 Accuracy

The Accuracy Test ensured that each component of the voting system could process at least 1,549,703 consecutive ballot positions correctly within the allowable target error rate. The Accuracy Test is designed to test the ability of the system to "capture, record, store, consolidate and report" specific selections and absences of a selection. The required accuracy is defined as an error rate. This rate is the maximum number of errors allowed while processing a specified volume of data.

For paper-based voting systems, the ballot positions on a paper ballot must be scanned to detect selections for individual candidates and contests and the conversion of those selections detected on the paper ballot converted into digital data.

In an effort to achieve this and to verify the proper functionality of the units under test, the following methods were used to test components of the voting system.

Summary Findings

The accuracy requirements for the EVS 6.0.6.0 were accomplished by the execution of accuracy tests utilizing manual voting, automated voting, manually-marked and pre-marked voting summary cards of each card length supported. During test performance, a combination of hand marked (30%) and pre-marked (70%) paper ballots were utilized. The EVS 6.0.6.0 system was tested by using all of the available ballot sizes to cast a sufficient number of paper ballots to achieve an accuracy rate of 1,628,800 correct ballot positions for the DS200, DS450, DS850, and DS950.

In addition to the paper ballots, the accuracy test utilizing automated L&A, pre-marked, and hand-marked vote summary cards of each card length supported by the ExpressVote and the ExpressVote XL successfully passed the Accuracy Test without issue. A total of 1,606,400 voting positions were processed by the ExpressVote, A total of 2,126,848 voting positions were processed by the ExpressVote XL.

All of the results from the Accuracy Test were compiled into Electionware and all actual results obtained during test execution matched the expected results.

3.1.3.3 Volume and Stress Testing

A Volume and Stress Test was performed on the EVS 6.0.6.0 voting system. The Volume & Stress test investigated the system's response to conditions that tend to overload the system's capacity to process, store, and report data. The test parameters focused on the system's stated limits and the ballot logic for areas such as the maximum number of active voting positions, maximum number of ballot styles, maximum candidates, maximum contests, and stated limits within the EMS.

Summary Findings

The EVS 6.0.6.0 successfully met the requirements of the Volume and Stress Testing. It was verified that the system can achieve the manufacturer's TDP claims of what the system can support. Testing was performed on the DS950 by exercising six election definitions and test cases developed specifically to test for volume and stress conditions of the system.

3.1.3.4 System Integration

System Integration is a system level test that evaluates the integrated operation of both hardware and software. System Integration tests the compatibility of the voting system software components, or subsystems, with one another and with other components of the voting system environment. This functional test evaluates the integration of the voting system software with the remainder of the system. The System Integration Tests were performed to verify the EVS 6.0.6.0 functioned as a complete system.

The System Integration test was performed as part of the regression test requirements for this campaign. Regression testing establishes assurance that the modifications have no adverse impact on the compliance, integrity, or performance of the system.

Summary Findings

During test performance, the system was configured as it would be for normal field use. This involved connecting all supporting equipment and peripherals including ballot boxes, voting booths (regular and accessible), and any physical security equipment such as locks and ties.

Pro V&V personnel properly configured and tested the system by following the procedures detailed in the EVS 6.0.6.0 technical documentation.

During System Integration testing, two General Elections and two Primary Elections were successfully exercised on the voting system, as described below:

Two general elections with the following breakdowns:

- General Election GEN-01: A General Election with Straight Party held in four precincts, one of which is a split precinct. This election contains nineteen contests compiled into four ballot styles. Five of the contests are in all four ballot styles. The other fourteen contests are split between at least two of the precincts with a maximum of four different contest spread across the four precincts.
- General Election GEN-03: A General Election held in two precincts. This election contains eight contests and compiled into two ballot styles. Four of the contests are in both ballot styles. The other four contests are split between the two precincts. This election is designed to functionally test the handling of multiple ballot styles, support for at least three languages including a character-based language, support for common voting variations, and audio support for at least three languages and an ADA binary input device.

Two primary elections with the following breakdowns:

- Primary Election PRI-01: This election is designed to functionally test a Closed Primary
 Election with multiple ballots and support for common voting variations. This election
 contains thirty-one contests and six parties compiled into eighteen ballot styles, each
 ballot containing six contests.
- Primary Election PRI-02: Open Primary Election held in two precincts. This election
 contained thirteen contests compiled into three ballot styles. One contest is in all three
 ballot styles; all other contests are independent.

The EVS 6.0.6.0 system successfully passed the System Integration Test. During execution of the test procedure, it was verified that the EVS 6.0.6.0 system successfully completed the system level integration tests with all actual results obtained during test execution matching the expected results.

3.1.3.5 Security Review

The objective of the Security Testing is to evaluate the effectiveness of the voting system in detecting, preventing, recording, reporting, and recovering from security threats. To evaluate the integrity of the system, Pro V&V developed specifically designed test cases in an attempt to defeat the access controls and security measures documented in the system TDP. The test methods for performing the Security Testing were execution and review. Prior to performance of Security testing, the examiner verified that security hardening scripts had been properly applied to system components per the system documentation. The examiner also reviewed the submitted TDP to verify that documented access and physical controls were in place. Following the documented procedures, the examiner configured the voting system for use and functionality to verify that the documented controls were in place and adequate and met the stated requirements.

For this test campaign, ES&S submitted a modification to Electionware that upgraded the operating system from Microsoft Windows 7 to Microsoft Windows 10 Enterprise LTSC and from Microsoft Windows Server 2008 R2 to Microsoft Windows Server 2016. This upgrade also moves the voting system to a 64-bit architecture. To determine if the changes impacted the security of the system as a whole Pro V&V performed a SCAP review to evaluate system security functions. A DISA-STIG was used as the tool to detect the possible presence of vulnerabilities and policy compliance.

Summary Findings

Physical Security was tested by setting up the system as described in the TDP and then examining the effectiveness and comprehensiveness of physical security measures. Administrative Security was tested by examining the system's documented security instructions and procedures for effectiveness and breadth. Logical security was tested as part of FCA testing by a recognized security expert who reviewed the physical and administrative testing outcomes and performed the following tests on system components: Vulnerability Scans, SCAP Scans, and Physical Bypass Attempts. Logical security testing assessed the effectiveness of the security hardening scripts applied during the system setup and install process.

3.1.4 Usability and Accessibility Testing

A limited Accessibility and Usability Review was performed on the EVS 6.0.6.0. During test performance, the voting system was configured as per the ES&S TDP. This area of testing focused on the addition of the DS950, the new configuration options submitted for the ExpressVote (ExpressVote Dual Express Cart and ExpressVote Ben Franklin Voting Booth), and the DS200 (Ballot Trolley and Ballot Tote Bag).

Summary Findings

The EVS 6.0.6.0 successfully met the requirements of the limited Usability and Accessibility evaluation. During the evaluation, it was verified that the new voting booth configurations prevented others from observing the contents of a voter's ballot when it was deployed according to the ES&S TDP. Additionally, it was verified that the voting process was accessible to voters who use mobility aids, including wheelchairs.

3.1.5 Hardware Testing

Previous hardware examinations were performed on the EAC-certified baseline systems (EVS 6.0.4.0 and EVS 6.1.0.0) and/or previous certified versions of the EVS 6.0.6.0 components. As a new system component, the full suite of hardware electrical and all applicable environmental testing, as listed below, was required for the DS950.

Electrical Testing

- Electrical Power Disturbance
- Radiated Emissions
- Conducted Emissions
- Electrostatic Disruption
- Electromagnetic Susceptibility
- Electrical Fast Transient
- Lightning Surge
- Conducted RF Immunity
- Magnetic Fields Immunity
- Electrical Supply
- Safety

Environmental Testing

- Low Temperature
- High Temperature
- Humidity
- Temperature Power Variation

Additionally, the submitted modifications for the ExpressVote HW2.1 required the following select hardware tests to be performed:

Electrical Testing

- Electrical Power Disturbance
- Lightning Surge
- Electrostatic Disruption
- Conducted RF Immunity

Environmental Testing

- Bench Handling
- Transportation Vibration
- Temperature Power Variation

The testing for both components was conducted during a state-level certification effort, the results of which are contained in Pro V&V Test Report TR-01-02-ESS-027-01.00, "Election Systems & Software (ES&S) Voting System (EVSFL) 6.0.6.0 Hardware Testing", which was submitted to the EAC for evaluation and approved for reuse in this test campaign.

Pro V&V utilized third party testing during the performance of hardware testing. All hardware testing was performed at the NTS Longmont facility located in Longmont, Colorado. All testing was witnessed on-site by Pro V&V personnel, with the exception of Temperature Power Variation in which Pro V&V qualified staff executed all testing at the NTS Longmont facility.

Summary Findings

Electrical and Safety Testing were performed on the DS950. The procedures and results for this testing are included in NTS Test Report ETR-PR120980, Revision 0, presented in Attachment B, Part 1, and NTS Test Report ITR-PR120980, Revision 0, presented in Attachment B, Part 2. Results for the Safety Evaluation are included in NTS Test Report TR-PR125496, presented in Attachment B, Part 3. The test results from this testing are summarized below:

Table 3-2. Electrical Hardware Test Results-DS950

Standard/Method	Description	Criteria	Class/Level	Result
FCC 15.107	Power Line			
ICES-003	Conducted	N/A	Class B	Compliant
VVSG Vol. 1 4.1.2.9	Emissions			
FCC 15.109 ICES-003	Radiated	NT/A	Class D	Commissed
VVSG Vol. 1 4.1.2.9	Emissions	N/A	Class B	Compliant
EN61000-4-11	Electrical Power	Normal		
VVSG Vol. 1 4.1.2.5	Disturbance	Operation & No Data Loss	Various	Compliant
FN(1000 4 4		Normal		
EN61000-4-4	Electrical Fast	Operation &	±2kV - Mains	Compliant
VVSG Vol. 1 4.1.2.6	Transient	No Data Loss		•
EN61000-4-5		Normal	±2kV Line - Line	
VVSG Vol. 1 4.1.2.7	Lightning Surge	Operation &	±2kV Line -	Compliant
, , , , , , , , , , , , , , , , , , ,		No Data Loss	Ground	
EN61000-4-2	Electrostatic	Normal	±8kV Contact	C1: (
VVSG Vol. 1 4.1.2.8	Disruption	Operation & No Data Loss	±15kV Air	Compliant
		Normal		
EN61000-4-3	Electromagnetic	Operation &	10 V/m,	Compliant
VVSG Vol. 1 4.1.2.10	Susceptibility	No Data Loss	80 MHz – 1 GHz	Compilant
EN61000-4-6	Conducted RF	Normal	10 Vrms,	
VVSG Vol. 1 4.1.2.11	Immunity	Operation &	150 kHz – 80	Compliant
V V D G V OI. 1 4.1.2.11	minimity	No Data Loss	MHz	Сотриши
EN61000-4-8	Magnetic	Normal	20.4/	G 1:
VVSG Vol. 1 4.1.2.12	Immunity	Operation &	30 A/m	Compliant
EN(2269.1	,	No Data Loss		
EN62368-1 UL62368-1	Safety	Normal Operation &		Compliant
VVSG Vol. 1 4.38	Safety	No Data Loss		Compilant
				Pass/
Overall Result				Compliant

The Electrical Supply portion of the Electrical Testing was performed at Pro V&V's test facility. The DS950 completed the test requirements successfully with no deficiencies noted. Test Result - PASS

Electrical Testing was performed on the ExpressVote HW2.1. The procedures and results for this testing are included in NTS Test Report ETR-PR120980-00, Revision 0, presented in Attachment B, Part 4, and NTS Test Report ITR-PR120980-00, Revision 0, presented in Attachment B, Part 5. The test results from this testing are summarized below:

Table 3-3. Electrical Hardware Test Results-ExpressVote HW2.1

Standard/Method	Description	Criteria	Class/Level	Result
EN61000-4-11 VVSG Vol. 1 4.1.2.5	Electrical Power Disturbance	Normal Operation & No Data Loss	Various	Compliant
EN61000-4-5 VVSG Vol. 1 4.1.2.7	Lightning Surge	Normal Operation & No Data Loss	±2kV Line - Line ±2kV Line - Ground	Compliant
EN61000-4-2 VVSG Vol. 1 4.1.2.8	Electrostatic Disruption	Normal Operation & No Data Loss	±8kV Contact ±15kV Air	Compliant
EN61000-4-6 VVSG Vol. 1 4.1.2.11	Conducted RF Immunity	Normal Operation & No Data Loss	10 Vrms, 150 kHz – 80 MHz	Compliant
Overall Result				Pass/ Compliant

Environmental Testing was performed on the DS950 and ExpressVote HW2.1. The procedures and results for this testing are included in NTS Test Report TR-PR120980-1 Revision 1, presented in Attachment A, Part 6, and NTS Test Report TR-PR120980 Revision 2, presented in Attachment A, Part 7.

The test results from this testing are summarized below:

Low Temperature - Storage (MIL-STD-810D, 502.2, II-3)

The DS950 was subjected to Low Temperature – Storage Testing. Samples were subjected to a temperature of -4°F (-20°C +/-3 °C) for a duration of 4 hours, after which operation was confirmed by Pro V&V. Samples were not powered, and were left in their packaging for the duration of the test. They were removed from the boxes for operational verification after the test. At the conclusion of testing, a visual inspection and an operational status check was performed. Test Result – PASS

High Temperature - Storage (MIL-STD-810D, 501.2, I-3.2)

The DS950 was subjected to High Temperature – Storage Testing. Samples were subjected to a temperature of $140^{\circ}F$ ($60^{\circ}C$ +/-3 $^{\circ}C$) for a duration of 4 hours, after which operation was confirmed by Pro V&V. Samples were not powered, and were left in their packaging for the duration of the test. They were removed from the boxes for operational verification after the test. At the conclusion of testing, a visual inspection and an operational status check was performed. Test Result – PASS

Humidity – Hot/Humid (MIL-STD-810D, 507.2, I-3.2)

The DS950 was subjected to Humidity – Hot/Humid Testing. Samples were subjected as per Table 507.2-I, Hot-Humid (Cycle 1), for a duration of 240 hours (10 days), after which operation was confirmed by Pro V&V. Samples were not powered/operational, and were left in their

packaging for the duration of the test, and were removed from the boxes for operational verification. At the conclusion of testing, a visual inspection and an operational status check was performed. Test Result – PASS

Temp-Power Variation Testing (MIL-STD-810D, 501.2/502.2)

The DS950 was subjected to Temperature/Power Variation Testing. The ExpressVote components were powered and being operated by Pro V&V for the duration of the environmental profile, to confirm operation. Test Result – PASS

Bench Handling (MIL-STD-810D, 516.3, I-3.8)

The ExpressVote HW2.1 was subjected to Shock – Bench Handling Testing. Using one edge as a pivot, the opposite edge of the chassis of each unit was lifted until the face reached 45° with horizontal bench top, or 4 inches above bench top (whichever occurred first). This was repeated with each practical edge, of the same horizontal face. At the conclusion of testing, the components were subjected to a visual inspection and an operational status check was performed. Result – PASS

Transportation Vibration (MIL-STD-810D, 514.3, I-3.2.1)

The ExpressVote HW2.1 was subjected to Vibration – Basic Transportation Testing. Testing was performed at ambient/room temperature (20° C +/-3 $^{\circ}$ C) in the X, Y and Z axis at the levels identified in Table 3-4. At the conclusion of testing, a visual inspection and an operational status check was performed. Test Result - PASS

AxisRandom Vibration ProfileVertical1.04 gRMSLongitudinal0.74 gRMSTransverse0.2 gRMS

Table 3-4. Vibration Test Profiles

3.2 Anomalies and Resolutions

When a result is encountered during test performance that deviates from what is standard or expected, a root cause analysis is performed. Pro V&V considers it an anomaly if no root cause can be determined. In instances in which a root cause is established, the results are then considered deficiencies. No anomalies occurred during the testing of the EVS 6.0.6.0.

3.3 Deficiencies and Resolutions

Any violation of the specified requirement or a result is encountered during test performance that deviates from what is standard or expected in which a root cause is established is considered to be a deficiency. Upon occurrence, deficiencies are logged throughout the test campaign for disposition and resolution. No deficiencies were encountered during testing of the EVS 6.0.6.0.

4.0 RECOMMENDATION FOR CERTIFICATION

The EVS 6.0.6.0, as presented for testing, successfully met the requirements set forth for voting systems in the U.S. Election Assistance Commission (EAC) 2005 Voluntary Voting System Guidelines (VVSG), Version 1.0. Additionally, Pro V&V, Inc. has determined the EVS 6.0.6.0 functioned as a complete system during System Integration Testing. Based on the test findings, Pro V&V recommends the EAC grant the EVS 6.0.6.0 identified in Table 4-1 certification to the EAC VVSG 1.0.

Table 4-1. EVS 6.0.6.0 System Components - Proprietary

System Component	Software or Firmware Version	Hardware Version(s)	Description
Electionware	5.0.6.0		Election management software that provides end-to-end election management activities
ES&S Event Log Service (ELS)	2.0.0.0		Logs users' interactions with EMS
Removable Media Service (RMS)	2.0.0.0		Utility that runs in the background of the Windows operating system
DS200	2.21.0.0	1.2, 1.3	Precinct Count Tabulator that scans voter selections from both sides of the ballot simultaneously
DS200 Ballot Box		1.0, 1.1	Collapsible Ballot Box (Model 98-00009)
DS200 Ballot Box		1.2, 1.3, 1.4, 1.5	Plastic Ballot Box (Model 57521)
DS200 Tote Bin		1.0	Tote Bin Ballot Box (Model 00074)
DS200 Ballot Trolley		N/A	Ballot Trolley Ballot Box (60)
DS200 Metal Ballot Box		1.0, 1.1, 1.2	Metal Ballot Box (76245)
DS200 Ballot Tote Bag		N/A	Ballot Tote Bag (212516)
DS450	3.5.0.0	1.0	Central Count Scanner and Tabulator
DS450 Cart			Model 3002
DS850	3.5.0.0	1.0	Central Count Scanner and Tabulator
DS850 Cart			Model 6823
DS950	3.5.0.0	1.0	Central Count Scanner and Tabulator
DS950 Cart			Model 3002
ExpressVote XL	1.3.0.0	1.0	Hybrid full face paper-based vote capture and selection device and precinct count tabulator
ExpressVote HW1.0	1.5.4.0	1.0	Hybrid paper-based vote capture and selection device
ExpressVote HW1.0 Previewer	1.5.4.0		Ballot preview software

Table 4-1. EVS 6.0.6.0 System Components – Proprietary (continued)

System Component	Software or Firmware Version	Hardware Version(s)	Description
ExpressVote HW2.1	2.6.0.0	2.1.0.0 2.1.2.0	Hybrid paper-based vote capture and selection device
ExpressVote HW2.1 Previewer	2.6.0.0		Ballot preview software
ExpressVote Rolling Kiosk		1.0	Portable Voting Booth (Model 98-00049)
Voting Booth			Stationary Voting Booth (Model 98-00051)
ExpressVote Ben Franklin Booth			Sitting and Standing Voting Booth (Model 00380)
ExpressVote Dual Express Cart			Portable Voting Booth (Model 41402)
Quad Express Cart			Portable Voting Booth (Model 41404)
Voting Booth Workstation			Stationary voting booth (Model 87035)
MXB ExpressVote Voting Booth			Sitting and Standing Voting Booth (Model 95000)
ExpressVote Single Table			Voting Table for One Unit (Model 87033)
ExpressVote Double Table			Voting Table for Two Units (Model 87032)
ADA Table			Voting Table for One Unit (Model 87031)
Universal Voting Console (UVC)		2.0	Detachable ADA support peripheral (Model 98-00077)
SecureSetup	6.0.6.0		Proprietary Hardening Script
Detachable Keypad		1.0	Detachable ADA support peripheral (Model 97-00168, Model 97-00505)

Table 4-2. EVS 6.0.6.0 System Components – COTS Software

Manufacturer	Application	Version
ES&S/Microsoft Corporation	Windows 10 Enterprise LTSC (ISO)*	WIN10_6060.iso
ES&S/Microsoft Corporation	Windows Server 2016 (ISO)*	WIN2016_6060.iso
Microsoft Corporation	Windows Updates (Software updates included in the OS image)	Package date: WIN10_6060.iso-4/19/2021 WIN2016_6060.iso-4/19/2021
Microsoft Corporation	Windows Defender Antivirus (Configured within the OS image)	N/A
Dell	TPM Utility	DellTpm2.0_Fw1.3.2.8_V1_64.e xe
Cerberus	Cerberus FTP Server – Enterprise	11.3.4 (64-bit)

Table 4-2. EVS 6.0.6.0 System Components – COTS Software (continued)

Manufacturer	Application	Version
Adobe	Adobe Acrobat	11.0.07
Yubico Login for Windows Dual Factor Authentication YubiKey USB keys for dual factor authentication (optional)		2.0.3
PostgreSQL	PostgreSQL11	11

^{*}These ISOs were constructed by Pro V&V per ES&S-provided procedures utilizing COTS software components.

Table 4-3. EVS 6.0.6.0 System Components – COTS Hardware

Manufacturer	Hardware	Model/Version	
Dell	EMS Server	PowerEdge T430, T440,	
Dell	EIVIS SELVEI	T630	
		Latitude 5580 (32GB Ram),	
Dell	EMS Client or Standalone Workstation	OptiPlex 5040, 5050, 7020	
		(32GB RAM)	
Dell	Trusted Platform Module (TPM) Chip 1.2 and	5.63.3353.0	
	2.0 (optional)		
Toshiba	EMS Standalone	Tecra A50-C	
Innodisk	USB EDC H2SE (1GB) for ExpressVote 1.0	DEEUH1-01GI72AC1SB	
Innodisk	USB EDC H2SE (16GB) for ExpressVote 2.1	DEEUH1-16GI72AC1SB	
Delkin	2.0 USB Flash Drive (512MB, 1GB, 2GB,	N/A	
Beikin	4GB, 8GB)	1 1/1 1	
Delkin	3.0 USB Flash Drive (4GB, 8GB, 16GB,	N/A	
	32GB, 256GB)		
Delkin	USB Embedded 2.0 Module Flash Drive	MY16TNK7A-RA042-D/ 16	
		GB	
Delkin	Compact Flash Memory Card (1GB)	CE0GTFHHK-FD038-D	
Delkin	USB Embedded 2.0 Module Flash Drive	MY08TQJ7A-RA000-D /	
	(8GB)	8GB	
Delkin	Secure CF Card (2GB)	CE02TLQCK-FD000-D	
Delkin	Compact Flash Memory Card Reader/Writer	DDREADER48	
Delkin	CFAST Card (2GB, 4GB)	N/A	
Delkin	CFAST Card Reader/Writer	6381	
Delkin USB	BitLocker 32.2 MB	Storage for security key	
Flash Drive		(optional)	
YubiKey USB	Dual Factor Authentication	5A series (optional)	
drive			
Lexar	CFAST Card Reader/Writer	LRWCR1TBNA	
Avid	Headphones	86002	
Zebra	QR code scanner (Integrated)	DS457-SR20009,	
Technologies		DS457-SR20004ZZWW	
Symbol	QR Code scanner (External)	DS9208	
Dell	DS450 Report Printer	S2810dn	
OKI	DS450, DS850, and DS950 Report Printer	B431dn, B431d, B432DN	

 $\textbf{Table 4-3. EVS 6.0.6.0 System Components} - \textbf{COTS Hardware} \ (\textit{continued})$

Manufacturer	Hardware	Model/Version
OKI	DS450 and DS850 Audit Printer	Microline 420
APC	DS450 UPS	Back-UPS Pro 1500, Smart- UPS 1500
APC	DS850 UPS	Back-UPS RS 1500, Pro 1500
CyberPower	DS950 UPS	OR1500PFCLCD
Tripp Lite	DS450 Surge Protector	Spike Cube
Seiko Instruments	Thermal Printer	LTPD-347B
NCR/Nashua	Paper Roll	2320
HP Inkjet	Ink cartridge for DS450/DS850 ballot number imprinting	87002
TDS	Ink cartridge for DS200 ballot stamping	2278

ATTACHMENT A

ANCILLARY SYSTEMS

Ancillary systems represent products and utilities that are not part of the EAC certified configuration, however, they may be used to facilitate testing.

Ancillary systems include:

• Ballot Production

 Balotar is a secure printing product that receives ballot artwork PDFs and ballot on demand (BOD) files from Electionware Capture. Balotar is specifically designed to automatically generate and print ad hoc ballots.

• Electronic Pollbook

 ExpressPoll electronic pollbook stores registered voter information for precincts, districts, or entire jurisdictions. The voter registration data can be shared with the ExpressLink application to print a voter's activation card for use in an ExpressVote or ExpressVote XL.

ExpressLink System

- ExpressLink is a Windows PC application that can run in either a standalone mode, or in a monitor mode, where the application monitors requests from a voter registration (VR) system over a shared network folder. The application imports an election definition from Electionware, accepts requests to print a voter's activation card for use in an ExpressVote or ExpressVote XL, determines the voter's ballot style and then prints the activation card on the ExpressVote Activation Card Printer.
- o ExpressVote Activation Card Printer, a thermal, on demand printer, is used to print the ballot activation code on the activation card for use with ExpressVote or ExpressVote XL.
- Electionware Toolbox is a set of utilities that can be integrated into the Electionware EMS to enhance the software usability experience and streamline various processes. These add-on utilities include Test Deck, Text to Speech and Media Restore.
 - Test Deck provides a means for the election official to test the election on each machine that will be used for voting. Vote patterns can be created with automatic ballot marking, and then the ballots can be printed and scanned through the ES&S ballot tabulators to test logic and accuracy of the counting. Additionally, a test pattern file can be created for the ExpressVote or ExpressVote XL that allows automated logic and accuracy testing on the universal voting machine.
 - Text to Speech provides a simplified method for creating the audio files that make up the audible ballot.
 - o Media Restore is used to prepare ES&S-certified USB media flash drives for use with Electionware by securely clearing all data and then restoring to the FAT32 format.

Table A-1 Ancillary Systems

System Component	Software or Firmware Version	Hardware Version(s)
BOD Software (Balotar)	1.0	
BOD Printer		BOD6400, BOD9310
Balotar Compact		OKI C712
ExpressRunoff	1.0.2.0	
ExpressPoll	7.0.1.0 (or greater)	Microsoft Surface Go
ExpressLink	2.1.0.0	
ExpressVote Activation Card Printer		1.0
Electionware Toolbox – Test Deck	3.6.0.1	
Electionware Toolbox – Text to Speech	3.6.0.1	
Electionware Toolbox – Media Restore	3.6.0.1	

ATTACHMENT B

Hardware Test Reports

NTS Test Report ETR-PR120980, Revision 0, presented in Attachment B, Part 1

NTS Test Report ITR-PR120980, Revision 0, presented in Attachment B, Part 2

NTS Test Report TR-PR125496, presented in Attachment B, Part 3

NTS Test Report ETR-PR120980-00, Revision 0, presented in Attachment B, Part 4

NTS Test Report ITR-PR120980-00, Revision 0, presented in Attachment B, Part 5

NTS Test Report TR-PR120980-1 Revision 1, presented in Attachment A, Part 6

NTS Test Report TR-PR120980 Revision 2, presented in Attachment A, Part 7

(Provided Separately)