

700 Boulevard South Suite 102 Huntsville, AL 35802 Phone (256)713-1111 Fax (256)713-1112

Test Plan for EAC 2005 VVSG Certification Testing Unisyn Voting Solutions OpenElect 2.0 Voting System

EAC Project Number: UNS1701 Version: Rev. B Date: 5/8/17



NVLAP®

NVLAP LAB CODE 200908-0

EAC Lab Code 1501

SIGNATURES

Michael Walker, VSTL Project Manager

Approved by:

Date

Approved by:

11 Donder allens

Wendy Owens, VSTL Program Manager

5/8/17 Date

REVISIONS

Revision	Description	Date
NR	Initial Release	03/6/17
А	Test Plan Update Based on EAC Comments	4/21/17
В	Added OVCS use in Section 4.11 per EAC request	5/3/17

1.0	INTR	ODUCTION	1
1.1	Refere	nces	1
1.2	Terms	and Abbreviations	2
1.3	Testing	g Responsibilities	3
	1.3.1	Project Schedule	3
		1.3.1.1 Owner Assignments	3
		1.3.1.2 Test Case Development	3
		1.3.1.3 Test Procedure Development and Validation	3
		1.3.1.4 Third Party Tests	4
		1.3.1.5 EAC and Manufacturing Dependencies	4
1.4	Target	of Evaluation Description	4
	1.4.1	System Overview	4
	1.4.2	Block Diagram	. 11
	1.4.3	System Limits	. 12
	1.4.4	Supported Languages	. 14
	1.4.5	Supported Functionality	. 14
		1.4.5.1 Standard VVSG Functionality	. 15
		1.4.5.2 Manufacturer Extensions	. 15
2.0	PRE-0	CERTIFICATION TESTING AND ISSUES	. 15
2.1	Evalua	tion of Prior VSTL Testing	. 15
2.2	Evalua	tion of Prior Non-VSTL Testing	. 16
2.3	Known	n Field Issues	. 16
3.0	MATI	ERIALS REQUIRED FOR TESTING	. 16
3.1	Softwa	ıre	. 16
3.2	Equipr	nent	. 16
3.3	Test M	laterials	. 19
3.4	Delive	rable Materials	. 19
4.0	TEST	SPECIFICATIONS	. 19
4.1	Requir	ements (Strategy of Evaluation)	. 20
	4.1.1	Mapping of Requirements to Equipment Type and Features	. 23
	4.1.2	Rational for 'Not Applicable' Requirements	. 23

TABLE OF CONTENTS

4.2	Hardware Configuration and Design		
4.3	Software System Functions		
4.4	Test Case Design		
	4.4.1 Hardware Qualitative Design		
	4.4.1.1 Mapping of Requirements to Specific Interfaces		
	4.4.2 Hardware Environmental Test Case Design		
	4.4.3 Software Module Test Case Design and Data		
	4.4.4 Software Functional Test Case Design and Data		
	4.4.5 System-Level Test Case Design		
4.5	Security Functions		
4.6	TDP Evaluation		
4.7	Source Code Review		
4.8	QA & CM System Review		
4.9	PCA		
4.10) FCA		
4.11	Accuracy		
4.12	Volume & Stress		
4.12	System Integration		
5.0	TEST DATA		
5.1	Test Data Recording		
5.2	Test Data Criteria		
5.3	Test Data Reduction		
6.0	TEST PROCEDURES AND CONDITIONS		
6.1	Facility Requirements		
6.2	Test Set-Up		
6.3	Test Sequence		
7.0	TEST OPERATIONS PROCEDURES		
7.1	Proprietary Data		
	PROJECT SCHEDULE	A-1	

1.0 INTRODUCTION

The purpose of this Test Plan is to document the procedures that Pro V&V, Inc. will follow to perform certification testing during a new system campaign for the Unisyn Voting Solutions OpenElect Voting System (OVS) Version 2.0 to the requirements set forth for voting systems in the U.S. Election Assistance Commission (EAC) 2005 Voluntary Voting System Guidelines (VVSG), Version 1.0. Prior to submitting the voting system for testing, Unisyn submitted an application package to the EAC for certification of the OpenElect 2.0 Voting System. The application was accepted by the EAC and the project was assigned the unique Project Number of UNS1701.

At test conclusion, the results of all testing performed as part of this test campaign will be submitted to the EAC in the form of a national certification test report.

1.1 References

- Election Assistance Commission 2005 Voluntary Voting System Guidelines (VVSG) Version 1.0, Volume I, "Voting System Performance Guidelines", and Volume II, "National Certification Testing Guidelines"
- Election Assistance Commission Testing and Certification Program Manual, Version 2.0
- Election Assistance Commission Voting System Test Laboratory Program Manual, Version 2.0
- National Voluntary Laboratory Accreditation Program NIST Handbook 150, 2006 Edition, "NVLAP Procedures and General Requirements (NIST Handbook 150)", dated February 2006
- National Voluntary Laboratory Accreditation Program NIST Handbook 150-22, 2008 Edition, "Voting System Testing (NIST Handbook 150-22)", dated May 2008
- United States 107th Congress Help America Vote Act (HAVA) of 2002 (Public Law 107-252), dated October 2002
- Pro V&V, Inc. Quality Assurance Manual, Revision 7.0
- Election Assistance Commission "Approval of Voting System Testing Application Package" letter dated January 25, 2017
- EAC Requests for Interpretation (RFI) (listed on <u>www.eac.gov</u>)
- EAC Notices of Clarification (NOC) (listed on <u>www.eac.gov</u>)
- Unisyn Voting Solutions Technical Data Package (A listing of the OpenElect 2.0 documents submitted for this test campaign is listed in Section 4.6 of this Test Plan)

1.2 Terms and Abbreviations

This subsection lists terms and abbreviations relevant to the hardware, the software, or this Test Plan.

- "ADA" Americans with Disabilities Act 1990
- "BLM" Ballot Layout Manager
- "BMD" Ballot Marking Device
- "CM" Configuration Management
- "COTS" Commercial Off-The-Shelf
- "DRE" Direct Record Electronic
- "EAC" United States Election Assistance Commission
- "EM" Election Manager
- "EMS" Election Management System
- "ES" Election Server
- "FCA" Functional Configuration Audit
- "FVT" Freedom Vote Tablet
- "LAT" Logic and Accuracy Test
- "NOC" Notice of Clarification
- "OCS" OpenElect Central Suite
- "OVCS" OpenElect Voting Central Scan
- "OVI-VC" OpenElect Voting Interface
- "OVO" OpenElect Voting Optical
- "OVS" OpenElect Voting System
- "PC" Personal Computer
- "PCA" Physical Configuration Audit
- "QA" Quality Assurance
- "RFI" Request for Interpretation
- "TC" Tabulator Client

"TDP" - Technical Data Package

"TM" - Transport Media (USB Thumb Drive)

"TR" - Tabulator Reports

"UPS" - Uninterruptible Power Supply

"VSTL" - Voting System Test Laboratory

"VVSG" - Voluntary Voting System Guidelines

1.3 Testing Responsibilities

All testing will be conducted under the guidance of personnel verified by Pro V&V, Inc. to be qualified to perform the testing.

1.3.1 Project Schedule

The Project Schedule for the test campaign is located in Appendix A. The dates on the schedule are not firm dates but planned estimates based on the anticipated project work flow.

1.3.1.1 Owner Assignments

This information is contained in the Project Schedule presented in Appendix A.

1.3.1.2 Test Case Development

Pro V&V will utilize baseline test cases for the Functional Configuration Audit (FCA), Usability, and System Integration Tests. These test cases will be augmented with specially designed test cases tailored to the specific design of the OVS 2.0. Additionally, specific election definitions will be designed for the Operational Status Check and the Logic & Accuracy Tests.

1.3.1.3 Test Procedure Development and Validation

Pro V&V will utilize VSTL Test Procedures during the duration of the test campaign. These procedures are developed to the EAC 2005 VVSG standards. The validation of the VSTL Test Procedures is accomplished by Technical Review and Approval. If necessary and where practical, a validation might include execution to attempt to achieve the expected results using the selected tool of the testing methodology. For example: a test deck may be created to validate the accuracy test marking pattern and expected results. The entire test would not be executed at that time, but utilized to validate the test deck and expected results. Test Plans, Test Suites, Test Specifications, and Test Cases will be validated prior to execution. This validation will include the following:

- Confirmation of adequate test coverage of all requirements.
- Confirmation that test case results are not ambiguous and have objective pass/fail criteria.
- Confirmation that any automated test suites will produce valid results.

1.3.1.4 Third Party Tests

Pro V&V will be utilizing third party testing during the performance of hardware testing. All hardware testing will be performed at the TÜV SÜD Canada Inc. facility located in Ontario, Canada. All testing will be witnessed on-site by Pro V&V personnel, with the exception of Temperature Power Variation in which Pro V&V qualified staff will execute all testing at the TÜV SÜD Canada Inc. facility.

1.3.1.5 EAC and Manufacturer Dependencies

This information is contained in the Project Schedule presented in Appendix A.

1.4 Target of Evaluation Description

The following sections contain a product description and an overview of the design methodology of the OVS 2.0, as taken from the Unisyn technical documentation.

1.4.1 System Overview

The OVS 2.0 is a paper ballot voting system using touch screen and scan technology to scan and validate ballots, provide voter assisted ballots to accommodate voters with special needs, and tabulate results. The OCS, OVO, OVI, and OVCS components of the OVS 2.0 have previously been tested as part of the OVS 1.3.0.2 test campaign. The OVS 2.0 system incorporates the Freedom Vote Tablet (FVT).

The OVS 2.0 consists of the following major components:

- OpenElect Central Suite (OCS)
- OpenElect Voting Optical (OVO)
- OpenElect Voting Interface (OVI)
- Freedom Vote Tablet (FVT)
- OpenElect Voting Central Scan (OVCS)

The OVO, FVT, and OVI are the OVS components designed to accept voter input. The FVT and OVI are the OVS ballot marking devices (BMDs). The OVO can collect and tally precinct votes, generate reports, and store election data internally. The OVCS is the bulk scanner used for mail-in ballots, provisional ballots, and recounts.

Open Elect Central Suite (OCS)

The OCS System supports elections on the OVO, OVI, FVT, and OVCS systems. The EMS consists of the following components running as either a front-end/client application or as a back-end/server application:

<u>Ballot Layout Manager (BLM)</u> – uses a database to create and store precinct and district information and an interface to create, check, translate, and produce the ballot styles needed by a jurisdiction for an election. The BLM output is printer ready artwork of all ballots in all languages and the Unisyn election definition file.

<u>Election Manager (EM)</u> – converts the Unisyn election definition file to a Unisyn-specific XML format and prepares compressed, encrypted election files for output to CD or USB. The EM allows the jurisdiction to add voting device specific options for elections, i.e. whether to check the contests for undervotes, and whether to allow or disallow certain features such as sounds, party icons, reports, etc. The EM also creates and manages Supervisor and Maintenance technician logins and passwords.

<u>Election Server (ES)</u> – loads the correct system time on the voting devices and uses the Election Definition created by the EM to download new election data, via a closed and secure network, to OVS voting devices.

<u>Tabulator Client (TC)</u> – retrieves vote files and ballot images from Transport Media (TM) devices, stores them on its disk, and transfers the files to the Tabulator and notifies the Tabulator that a new file is present.

<u>Tabulator Server</u> – receives and validates uploaded voting data and provides a status of uploaded files as well as handling Rank Choice Voting (RCV) functionality. It also updates the database with adjudicated ballots from the Auditor application. The Tabulator maintains the Tabulator database, which stores the results from all precincts.

<u>Auditor</u> – accesses ballot images and data from the OVCS and TC PCs to allow jurisdiction personnel to evaluate ballots with questionable or erroneous marks and change votes in accordance to the voter's perceived intent. The Auditor can also be used to process write-in. votes. All changes uploaded to the Tabulator database and actions are password controlled.

<u>Tabulator Reports (TR)</u> – accesses data from the Tabulator database to generate the necessary reports

Additionally, the OCS includes the Software Server (SS) system for updating and validating the software on the OVO and the OVI-VC voting devices. The FVT's software is updated manually via a USB thumb drive.

OpenElect Voting Optical (OVO)

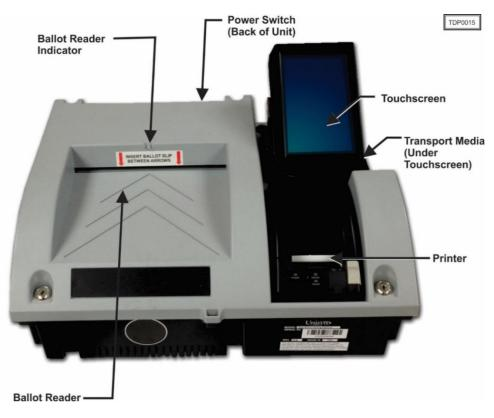
The OVO is a full-page dual-sided optical scan precinct scanner that scans and validates voter ballot pages and provides a summary of all ballot pages cast. The election is loaded from the OVS Election Server over a secure local network or from the TM. On Election Day, an OVO at each poll location scans and validates voters' ballots, and provides precinct tabulation and reporting. The OVO runs Logic Tests and Training Elections in addition to General and Primary Elections. A Software Server utility is provided to update the OVO with the current level of certificated software. The OVO unit can also paired with OVI and FVT units for early voting to scan and tabulate early voting ballots and election support at voting centers.

TP-01-01-UNI-2017-01.01 Rev. B

OVO units can be used at election headquarters to read absentee, provisional or recount ballots in smaller jurisdictions.

The OVO consists of the following components:

- **Personal Computer (PC)** Computer component (with a touch panel display) has preinstalled server software (that manages data and communication) and client software that provides a user interface for voting and maintenance. A new election loaded via the Election Server or manually via a Transport Media (TM) sets passwords, parameters, and ballot styles for that election. (Valid ballots for a poll location are reinitialized or set on Election Day startup by scanning a ballot header card).
- **Transport Media** (**TM**) 1 GB or larger USB thumb drive that provides the means of transporting audit, optional ballot page images and results files from the precinct on Election Night to Election Headquarters where the central count system resides.
- **Ballot Reader** Dual-sided scanner connected to the PC to scan data from marked ballot pages. The Ballot Reader ejects accepted ballot pages into an attached ballot box or rejects unaccepted ballot pages back out to the voter.
- **Printer** 58 mm thermal receipt printer connected to the PC to print voter receipts and reports at the OVO.



• UPS - Uninterruptible power supply is provided as part of the system.

Figure 1-1. OVO

OpenElect Voting Interface (OVI)

The OVI-VC is a ballot marking device (BMD) that supports both ADA and Regional Early Voting requirements. The OVI-VC has a 15-inch display and is equipped to assist voters, with varying abilities, to prepare their ballots independently and privately. It presents each contest on the correct ballot to the voter in visual and, if needed, audio formats. The OVI gives voters the option to use an audio ballot, ADA keypad, sip and puff binary device, and touchscreen with varying font sizes to make their selections. Once the voter has made their selections, they are prompted to review their ballot selections. After the validation process is complete, the OVI then prints the ballot and the voter inserts it into the OVO to cast their vote. When authorized, the OVI provides for write-in candidates.

Each OVI can support multiple languages for both visual and audio ballots, allowing the voter to choose their preferred language.

The OVI consists of the following components:

- **Personal Computer (PC)** Computer component (with a touch panel display) has preinstalled server software that manages data and communication and client software that provides user interfaces for voting and maintenance. A new election loaded via the Election Server or manually via a Transport Media (TM) sets passwords, parameters, audio, and ballot styles for that election.
- **Transport Media (TM)** USB device with 1 GB or larger storage provides the means of transporting audit files to the OCS system.
- **Printer** 82.5 mm thermal receipt printer is connected to the PC to print OVI Ballots and reports at the OVI.
- UPS Uninterruptible power supply is provided as part of the system.



Figure 1-2. OVI

Freedom Vote Tablet (FVT)

The FVT is a tablet ballot marking device that enables voters make their vote selections and to print their voted ballot. It can be used on Election Day or during an early voting period. Like the OVI, the FVT is ADA compliant. It assists voters, with varying levels of ability, through the voting process, ballot review, and printing functions. The FVT presents each contest on the ballot style to the voter in visual and/or audio formats. It facilitates special needs voters through a variety of methods including wheelchair access, sip and puff, zoom-in ballot function and audio assistance for the visually impaired. The voter with limited vision can navigate through the ballot using an audio ballot and the ADA keypad or touchscreen to input their selections. Once the ballot is printed, it is taken to the OVO to be cast. Each FVT can support multiple languages for both visual and audio ballots, allowing the voter to choose their preferred language.

The FVT consists of the following components:

• **Tablet** – The Android tablet has a 13.3 in. touchscreen and comes with pre-installed software that provides user interfaces for voting and maintenance. Election files generated by the EM are loaded manually via a USB. The election files will allow the jurisdiction to determine the FVT's mode such as early voting or training, sets passwords, parameters, audio, and ballot styles for that election.

- **Barcode Reader** 2D USB Barcode reader will read the 2D barcodes produced by the EM such as the initialize barcode and administrative/maintenance barcodes. It will also read the 'populate' barcode produced by other qualified systems.
- USB Hub A four port USB hub is installed in the FVT case to connect the printer, barcode scanner, and keypad to the tablet.
- **Printer** 82.5 mm thermal receipt printer is connected to the Tablet to print BMD ballots and reports.
- **Optional ADA Devices** 10-key keypad with Sip and Puff Interface, Headphones, Sip and Puff Device.

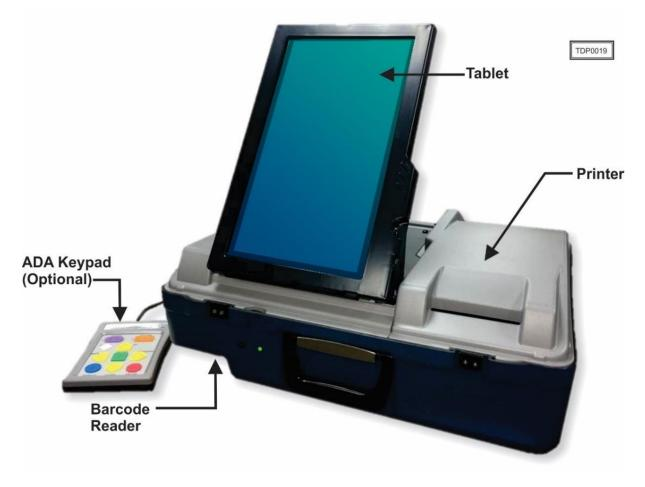


Figure 1-3. FVT

OpenElect Voting Central Scan (OVCS)

The OVCS units reside at election headquarters designated to read absentee, provisional or recount ballots in large jurisdictions or read the entire election's ballots at a central count location in smaller jurisdictions. The OVCS also captures Write-In data images and produces a Write-In image report for manual processing upon request. The OVCS system consists of the following components:

- **PC Desktop** A desktop PC configuration with the following minimum characteristics:
 - PC: 1.8 GHz Processor, 2 GB RAM, 250GB (or larger) Hard Drive, USB Ports, Network Interface Port (Ethernet), CDRW/DVD, Video Port
 - 16:9 LCD
 - Keyboard and Mouse
- **Bulk Scanner** A dual-sided scanner (either Canon model DR-M160II or model DR-X10C) that is connected to the PC to scan data from marked ballots.




Figure 1-4. OVCS

1.4.2 Block Diagram

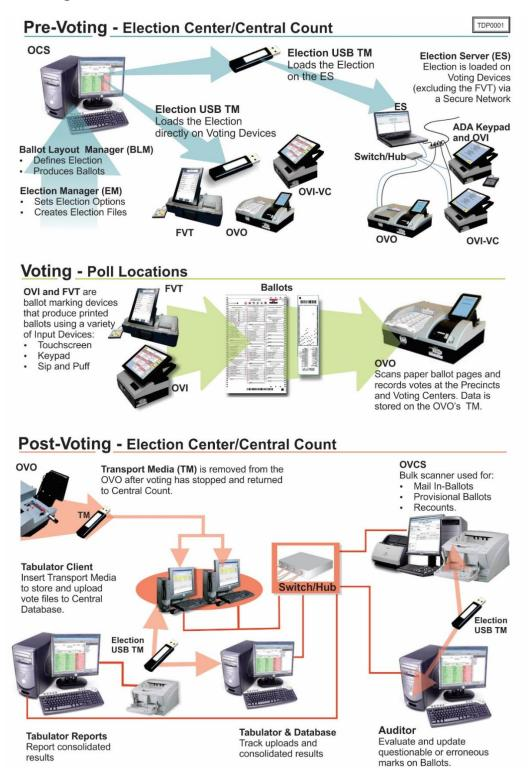


Figure 1-5. OVS 2.0 System Components Overview

1.4.3 System Limits

Unisyn has defined the following system performance characteristic limits for the OVS 2.0:

- The OCS and OVCS Software are intended for use by a single jurisdiction with one set of districts, voting centers, and precincts at any given time.
- The OCS and OVCS designed for handling up to 20 consecutive elections.
- Ten elections may be stored in the OCS database simultaneously.
- The system allows 400 ballot styles for an election.
- One OVO can be initialized for use with ballots from 1-50 precincts, or all precincts.
- An OVI and FVT can present all precincts to the voter.
- The system allows voting by precinct and split precinct.
- The OVO provides several voting sessions to accommodate different ballot counting purposes. Only one session can be used at a time:
 - Election Day voting at the polls and voting centers
 - **Training Election** voting for training or sales purposes
 - Logic Test voting to test data and tabulation
 - Absentee session
 - Recount session
 - Provisional session
 - Regional Early Voting session
- The OVO provides the following System Performance:
 - Expected speed (per ballot page) 5 seconds to ballot page confirm
 - Throughput capacity (per ballot page) 6 ballot pages per minute
 - Maximum Volume 5,000 ballot pages
 - Ballot Pages
 - 11" ballot page:
 - Maximum number of voting positions per ballot page (11 inch ballot pages, without Rank Choice Voting): 228
 - Maximum number of voting positions per ballot page (11 inch ballot pages, with Rank Choice Voting): 456
 - 14" ballot page:
 - Maximum number of voting positions per ballot page (14 inch ballot pages, without Rank Choice Voting): 300

TP-01-01-UNI-2017-01.01 Rev. B

- Maximum number of voting positions per ballot page (14 inch ballot pages, with Rank Choice Voting): 600
- 17" ballot page:
 - Maximum number of voting positions per ballot page (17 inch ballot pages, without Rank Choice Voting): 372
 - Maximum number of voting positions per ballot page (17 inch ballot pages, with Rank Choice Voting): 744
- 19" ballot page:
 - Maximum number of voting positions per ballot page (19 inch ballot pages, without Rank Choice Voting): 420
 - Maximum number of voting positions per ballot page (19 inch ballot pages, with Rank Choice Voting): 840
- Maximum number of ballot styles: 50 ballot styles per OVO session if individually entered with a maximum of 400 ballot style choices. For All Precinct sessions, all ballot styles are accepted by the OVO.
- The OVCS provides several voting sessions to accommodate different ballot counting purposes. Only one session can be used at a time:
 - Normal Election Day Tabulation
 - Election Day Tabulation
 - Recount
 - Training
 - LAT Logic and Accuracy Test (LAT) voting to test data and tabulation
 - Absentee session
 - Provisional session
 - Write-In only session
- The OVCS provides the following System Performance:

-	Max Ballot pages per batch	500
-	Max Ballot pages per session	5,000
-	Expected speed (ballot pages per hour)	500 ballot pages per hour
-	Maximum number of ballot styles:	400 ballot style choices

In the end-to-end OVS, a single election is limited to:

- Up to 12 political parties (including non-partisan) voting their own ballot in a Primary Election. Up to 12 political parties (including non-partisan) voting in a General Straight Ticket Election. Twenty-four parties may appear on the ballot for candidates.
- Up to 2,000 precincts.

- Up to 120 candidates per contest, with a limit of 3,000 combined count of candidates and contests.
- Up to 8 language translations (applies to ballot pages).
- Up to 3 ballot pages per ballot.
- Up to 5,000 ballot pages processed (cast votes) at an OVO during a single voting session.

1.4.4 Supported Languages

The submitted voting system supports:

- Armenian
- Chinese
- English
- Japanese
- Korean
- Russian
- Spanish
- Vietnamese

Support for all stated languages will be verified; however, only English and Spanish language ballots will be cast during the performance of functional testing. Additionally, one character based language (Chinese) will be tested during System Integration Testing.

1.4.5 Supported Functionality

The OVS 2.0 is designed to support the following voting variations:

- General Election
- Closed Primary
- Open Primary
- Early Voting
- Partisan/Non-Partisan Offices
- Write-In Voting
- Primary Presidential Delegation Nominations
- Straight Ticket Voting (including Pennsylvania and Indiana Rules)
- Presidential-only Voting
- Split Precincts

- Multiple Selection Contests: Vote for N of M
- Ballot Rotation
- Cross Party Endorsement
- Multi-Page Ballots
- Multi-Party Candidate Endorsements
- Provisional or Challenged Ballots
- Absentee Ballots
- Recount Tabulation
- Ranked Choice Voting (RCV)

1.4.5.1 Standard VVSG Functionality

The OVS 2.0 shall be evaluated against the relevant requirements contained in the EAC 2005 VVSG, Volumes I and II.

1.4.5.2 Manufacturer Extensions

There are no manufacturer extensions on testing for this test campaign.

2.0 PRE-CERTIFICATION TESTING AND ISSUES

2.1 Evaluation of Prior VSTL Testing

The OVS 2.0 is a new voting system that has not previously been tested in the EAC Program. The previous Unisyn OVS system, release 1.3 was certified by the EAC. The report is available for viewing on the EAC's website at www.eac.gov (Reference NTS Report No. TPR030407-01 Rev. B). The OVS 2.0 System contains many of the same components, however, in some instances, these components have been modified for performance enhancement. For components that were not modified, the TDP review that was previously performed will be utilized to meet the requirements of the required TDP review. All updated portions of the TDP will be subjected to a full TDP review as part of this test program. Additionally, the previously certified versions of the OVS system (1.1, 1.2, and 1.3) that contain the OVO, OVI, and OVCS components will be subjected to functional regression testing with the 2.0 version firmware (Reference Wyle Test Reports T58650.01-01 Rev. A and T70987.01-01 Rev. B, and NTS Test Report No. PR030407-01 Rev. B, respectively, which are available for viewing on the EAC's website, for further details).

Full functional and hardware testing will be performed on the entire OVS 2.0 configuration that includes the previously tested components as well as the FVT.

2.2 Evaluation of Prior Non-VSTL Testing

The OVS 2.0 is a new voting system that has not previously been tested to applicable federal standards in the EAC Program.

2.3 Known Field Issues

The OVS 2.0 Voting System is a new system that has not been fielded.

3.0 MATERIALS REQUIRED FOR TESTING

The following sections list all materials needed to enable the test engagement to occur.

The materials required for testing of the OVS 2.0 include all materials to enable the test campaign to occur. This includes the applicable hardware and software as well as the TDP, test support materials, and deliverable materials, as described in the following subsections.

3.1 Software

This subsection lists the proprietary and COTS software to be provided by the manufacturer as part of the test campaign.

FVT, OVO and OVI Device Software	Version
CentOS Linux (OVO and OVI)	6.3
Java JRE + Unlimited Cryptographic Extension	1.6.0_02
Android OS (FVT)	4.4.4

Table 3-1. OVS 2.0 COTS Software Components

Table 3-2. OCS and OVCS COTS Software Components

OCS and OVCS Device Software	Version
CentOS Linux	6.5 and 6.8
Java JRE + Unlimited Cryptographic Extension	1.6.0_02
Apache-Tomcat Application Server	6.0.13
MySQL Database (BLM, EM, Aud, and Tab only)	5.0.45-7
JasperReports	2.0.5

3.2 Equipment

This subsection lists the proprietary and COTS equipment to be provided by the manufacturer as part of the test campaign.

For COTS equipment, every effort will be made to verify that the COTS equipment has not been modified for use. This will be accomplished by performing research using the COTS equipment manufacturer's websites based on the serial numbers and service tag numbers for each piece of equipment. Assigned test personnel will evaluate COTS hardware, system software and communications components for proven performance in commercial applications other than voting. For PCs, laptops, and servers, the service tag information will be compared to the system information found on each machine. Physical external and internal examination will also be performed when the equipment is easily accessible without the possibility of damage. Hard drives, RAM memory, and other components will be examined to verify that the components match the information found on the COTS equipment manufacturer's websites.

Hardware	Make	Model
	OVO	
Duplex Ballot Scanner		
Duplex Ballot Scanner	PDI Scan	Pagescan III
Scanner Power Adapter	eUrasia Power	uA36-1024
	58 mm Thermal Printer	
58 mm Thermal Printer	Citizen Printer	CT-5281
Printer Power Adapter		28AD4
	Computer	_
Chassis	Morex	
Power Adapter	DC/DC converter	
Motherboard	Jetway	JNF9D-2550
Memory	SuperTalent - Onboard RAM	3120-21282
Hard Drive	Western Digital	WD5000AZLX
Adapter	EDAC	EA 10951c-120
	1 Gb USB TM	_
Innodisk	1 Gb USB	
Delkin	1 Gb USB	SLC-MLC
	LCD Touchscreen Display	_
7" LCD Touchscreen Display	Xenarc Technologies	700TSV
	AC Power In Module	-
AC Power In Module	Delta	Emi 10BEEG3G
OVI		
	Sip and Puff (Optional)	
Sip and Puff (Optional)	Origin Instruments	AirVoter
	Headphone (Optional)	
Headphone (Optional)	Koss On-Ear Headphones	KPH5
15 in LCD Touchscreen Display		
15 in LCD Touchscreen Display	GVision	P15BX 2450-30120
82.5 mm Thermal Printer		
82.5 mm Thermal Printer	Star	TSP743IID-24, serial
		interface
Printer Adapter	Star	PS60A-24B 1
	Computer	4000 001 00
Power Adapter Kit	DC-DC Converter	4000-00169
Motherboard	Jetway	JNF9D-2550
Memory	SuperTalent - Onboard RAM	3120-21282

Table 3-3. Voting System COTS Hardware

Hardware	Make	Model		
Hard Drive	Western Digital	WD5000AZLX		
Adapter	EDAC	EA 10951c-120		
	1 Gb USB TM			
Innodisck	1 Gb USB			
Delkin	1 Gb USB	SLC-MLC		
	AC Power In Module			
	Delta	Emi 10BEEG3G		
	OVCS			
	Large Volume Scanner			
Large Volume Scanner	Cannon	DR-X10C		
	Desktop Scanner			
Desktop Scanner	Cannon	DR-M160II		
	FVT			
1.	3.3 in Touchscreen Tablet			
13.3 in Touchscreen Tablet	Android Tablet	GVision - T13		
Tablets Battery Charger	Sager Power System	GC30B-4P1J		
	82.5 mm Thermal Printer			
82.5 mm Thermal Printer	Star	TSP743IIU-24		
Printer Adapter	Lind 60W 24VDC	ST2425-626		
Ba	rcode Reader 1D,2D series			
Barcode Reader 1D,2D series	Newland	FM420		
	USB Hub			
USB Hub	Tripp Lite	USB Hub		
Hub Adapter	Meanwell	PSD-15A-05		
	1 Gb USB TM			
Innodisck	1 Gb USB			
Delkin	1 Gb USB	SLC-MLC		
	Micro SD			
Micro SD	Innodisk Industrial	Micro SD 2.0		
	Battery			
Battery Pack 12 V 6.0 AH	Powers Sonic	PSH-1255-FR		
Adapter	Mean Well	GC30B-4PIL		
AC Power In Module				
AC Power In Module	Delta	Emi 10BEEG3G		
	Sip and Puff (Optional)			
Sip and Puff	Origin Instruments	AirVoter		
	Headphone (Optional)			
Headphone	Koss On-Ear Headphones	KPH5		
Headphone	Sony	MDR-210LP		
	Ethernet RJ45 Adapter (Optional)			
USB to Ethernet RJ45 Adapter	D-Link			
	UPS			
Minuteman Power Technologies	Para Systems, Inc.	Entrust		

Table 3-3. Voting System COTS Hardware	(continued)
--	-------------

OVS Hardware	Version
Desktop for non-redundant solutions	Dell OptiPlex
Desktop for redundant solutions	Dell Precision
Canon Scanner (OVCS)	Canon DR-X10C or DR-M160II
Laptop	Dell Latitude

Table 3-4. OVCS System COTS Software Components

3.3 Test Materials

This subsection lists the test materials required to execute the required tests throughout the test campaign.

The materials required for certification testing of the OVS 2.0 include software, hardware, test materials, and deliverable materials.

3.4 Deliverable Materials

This subsection lists the materials identified by the manufacturer as materials deliverable to the end user for the system being tested.

Material	Version	Description
OCS	2.0	EMS Software Suite
OVO	2.0	Precinct Ballot Scanner
OVI	2.0	Accessible Voting Station
OVCS	2.0	Central Count Scanner
FVT	2.0	Ballot Marking Device
Ballot Box		OVO Ballot Receptacle
Transport Media	1 GB	USB Flash Drive
Minuteman UPS	Entrust	UPS
Headphones (optional)	Koss, Sony	Stereo headphones
Sip and Puff (optional)	Origin AirVoter	Binary Input Device
OVS 2.0 TDP*	2.0	OVS Technical Data Package

Table 3-5. Voting System Deliverables

* Listed in Section 4.6

4.0 TEST SPECIFICATIONS

Certification testing of the OVS 2.0 submitted for evaluation will be performed to ensure the applicable requirements of the EAC 2005 VVSG and the EAC Testing and Certification Program Manual, Version 2.0 are met. Additionally, all EAC Request for Interpretations (RFI) and Notices of Clarification (NOC) relevant to the system under test will be incorporated in the test campaign. A complete listing of the EAC RFIs and NOCs is available on the EAC website.

4.1 Requirements (Strategy of Evaluation)

To evaluate the OVS 2.0 test requirements, each section of the EAC 2005 VVSG will be analyzed in conjunction with a preliminary TDP review to determine the applicable tests. The preliminary TDP is performed to gather information concerning the system under test and its capabilities or design intentions. Additionally, a TDP review will be performed throughout the test campaign. The TDP Review includes the Initial Review, the Regulatory/Compliance Review, and the Final Review. This review is conducted to determine if the submitted technical documentation meets the regulatory, customer-stated, or end-user requirements and includes reviewing the documents for stated functionality review and verification.

The EAC 2005 VVSG Volume I Sections, along with the strategy of evaluation, are described below:

Section 2: Functional Requirements

The requirements in this section shall be tested during the FCA and System Integration Test. This evaluation will utilize baseline test cases as well as specifically designed test cases and will include predefined election definitions for the input data.

The FCA targets the specific functionality claimed by the manufacturer to ensure the product functions as documented. This testing uses both positive and negative test data to test the robustness of the system. The FCA encompasses an examination of manufacturer tests, and the conduct of additional tests, to verify that the system hardware and software perform all the functions described in the manufacturer's documentation submitted in the TDP (such as system operations, voter manual, maintenance, and diagnostic testing manuals). It includes a test of system operations in the sequence in which they would normally be performed. These system operations and functional capabilities are categorized as follows by the phase of election activity in which they are required:

- <u>Overall System Capabilities</u>: These functional capabilities apply throughout the election process. They include security, accuracy, integrity, system audit ability, election management system, vote tabulation, ballot counters, telecommunications, and data retention.
- <u>Pre-voting Capabilities</u>: These functional capabilities are used to prepare the voting system for voting. They include ballot preparation, the preparation of election-specific software (including firmware), the production of ballots, the installation of ballots and ballot counting software (including firmware), and system and equipment tests.
- <u>Voting System Capabilities</u>: These functional capabilities include all operations conducted at the polling place by voters and officials including the generation of status messages.
- <u>Post-voting Capabilities</u>: These functional capabilities apply after all votes have been cast. They include closing the polling place; obtaining reports by voting machine, polling place, and precinct; obtaining consolidated reports; and obtaining reports of audit trails.

- <u>Maintenance</u>, <u>Transportation and Storage Capabilities</u>: These capabilities are necessary to maintain, transport, and store voting system equipment.

The system integration testing addresses the integration of the hardware and software. This testing focuses on the compatibility of the voting system software components and subsystems with one another and with other components of the voting system. During test performance, the system is configured as would be for normal field use.

Section 3: Usability and Accessibility Requirements

The requirements in this section shall be tested during the Usability and Accessibility Testing. This evaluation will utilize baseline test cases as well as specifically designed test cases and will include predefined election definitions for the input data.

The usability testing focuses on the usability of the system being tested. Usability is defined generally as a measure of the effectiveness, efficiency, and satisfaction achieved by a specified set of users with a given product in the performance of specified tasks. In the context of voting, the primary user is the voter, the product is the voting system, and the task is the correct recording of the voter ballot selections. Additional requirements for task performance are independence and privacy: the voter should normally be able to complete the voting task without assistance from others, and the voter selections should be private. Accessibility evaluates the requirements for accessibility. These requirements are intended to address HAVA 301 (a) (3) (B).

Additionally, Pro V&V will review the results of summative usability testing performed by Mile7 on the OVS 2.0, to verify that the submitted test results are in common industry format.

Section 4: Hardware Requirements

The hardware tests specified in the VVSG are divided into two categories: non-operating and operating. The non-operating tests apply to the elements of the system that are intended for use at poll site locations and are intended to simulate the storage and transport of equipment between the storage facility and the polling location. The Operating tests apply to the entire system, including hardware components that are sued as part of the voting system telecommunications capability, and are intended to simulate conditions that the voting system may encounter during operation. Prior to and immediately following each required non-operating and operating test, the system shall be subjected to an operational status check.

The requirements in this section shall be tested and/or evaluated by personnel verified by Pro V&V to be qualified to perform the testing.

Section 5: Software Requirements

The requirements in this section shall be tested utilizing a combination of review and functional testing during the source code review, TDP review, and FCA.

To perform the source code review, Pro V&V will review the submitted source code to the EAC 2005 VVSG and the manufacturer-submitted coding standards. Prior to initiating the software review, Pro V&V shall verify that the submitted documentation is sufficient to enable: (1) a

review of the source code and (2) Pro V&V to design and conduct tests at every level of the software structure to verify that design specifications and performance guidelines are met. The source code review includes a compliance build and a trusted build of the submitted source code.

Section 6: Telecommunications Requirements

The requirements set forth for telecommunications represent acceptable levels of combined telecommunications hardware and software function and performance for the transmission of data that is used to operate the system and report election results. The requirements addressed in this section are intended to complement the network security requirements identified in Section 7, which include requirements for voter and administrator access, availability of network service, data confidentiality, and data integrity.

The telecommunications components the voting system shall be tested during various aspects of the test campaign, such as accuracy, durability, reliability, maintainability, and availability.

The requirements in this section shall be tested utilizing baseline test cases as well as specifically designed test cases.

Section 7: Security Requirements

The requirements in this section shall be tested during the source code review, security tests, and FCA.

To evaluate the integrity of the system, Pro V&V will develop specifically designed test cases in an attempt to defeat the access controls and security measures documented in the system TDP as well verifying compliance to EAC RFI 2012-05. A threat matrix will be created to determine the risks and vulnerabilities. An evaluation of the system will be accomplished by utilizing a combination of functional testing, source code review, and static code analyzers.

During the security testing, the system shall be inspected for various controls and measure that are in place to meet the objectives of the security standards which include: protection of the critical elements of the voting system; establishing and maintaining controls to minimize errors; protection from intentional manipulation, fraud and malicious mischief; identifying fraudulent or erroneous changes to the voting system; and protecting the secrecy in the voting process.

Section 8: Quality Assurance Requirements

The requirements in this section shall be tested throughout the test campaign. This testing will utilize a TDP Review in conjunction with the source code review and PCA to determine compliance to the EAC 2005 VVSG requirements and the requirements stated in the Unisyn technical documentation. The review of the quality assurance documentation will focus on Unisyn's adherence to its stated QA processes.

Section 9: Configuration Management Requirements

The requirements in this section shall be tested throughout the test campaign.

This testing will utilize a TDP Review in conjunction with the source code review and PCA to determine compliance to the EAC 2005 VVSG requirements and the requirements stated in the Unisyn technical documentation. The review of the configuration management documentation will focus on Unisyn's adherence to its stated CM processes.

Throughout the test campaign, Pro V&V personnel shall maintain a test log identifying the system and equipment under test and any records of deviations to the test plan along with the rationale for performing the deviations. Pro V&V shall also utilize an internal bug tracking system to record and track all issues and/or discrepancies noted during the test campaign.

4.1.1 Mapping of Requirements to Equipment Type and Features

The mapping of the test cases to the VVSG requirements will be included using the EAC provided matrix.

4.1.2 Rationale for 'Not Applicable' Requirements

The OVS 2.0 is a paper-based system that supports a closed network. Therefore, all EAC 2005 VVSG requirements, with the exceptions listed below, will be evaluated as part of this test campaign.

- Volume I, Section 6 (Telecommunications Requirements)
- Volume I, Section 7.52-7.54 (Telecommunications and Data Transmission)
- Volume I, Section 7.6 (Use of Public Networks)
- Volume I, Section 7.7 (Wireless Communications)
- Volume I, Section 7.9 (Voter Verifiable Paper Audit Trail Requirements)

The rationale for not evaluating the OVS 2.0 to the indicated sections is described in following table. Specific requirements that are excluded from this test campaign are identified in the EAC online matrix tool.

EAC 2005 VVSG Version 1 Volume I, Section	Rationale for 'Not Applicable'	
6, 7.5.2-7.5.4 These requirements are written for use on public networks. Unisyn OVS 2.0 does not use public networks.		
7.6	This section pertains to systems that transmit data over public telecommunications. The Unisyn OVS 2.0, as submitted for certification, does not permit transmission over public networks.	
7.7	No wireless technology is present in the Unisyn OVS 2.0.	
7.9	The Unisyn OVS 2.0 is a paper-based system	

4.2 Hardware Configuration and Design

The Unisyn OVS 2.0 is a paper-based optical scan voting system. The OVS 2.0 consists of the following major components: the OCS, OVO precinct scanner, OVI precinct voting interface, OVCS central count scanner, and FVT precinct voting tablet. All components of the OVO, excluding the case, are COTS. All components of the OVI, excluding the case and keypad, are COTS. All components of the FVT, excluding the case, tablet enclosure, and keypad, are COTS. All components of the OVCS are COTS. All OCS functions are handled by proprietary software running on COTS PS/laptop/servers.

4.3 Software System Functions

The OCS/OVO/OVI/OVCS software is a set of Java applications that utilize open source libraries and run on a customized Linux operating system to take advantage of that platform's security and performance. The OVO and OVCS use the Java Native Interface (JNI) classes, which are C++ classes, to communicate with the native drivers (also C++) provided by the hardware manufacturer. This is required by the Optical Scanner in the OVO and the OVCS. The OpenElect system is designed for use in two distinct locales: Central Processing and In-Precinct Systems.

The FreedomVote Tablet (FVT) product is also written in Java, but compiled for use on the Google Android operating system, using different core libraries.

4.4 Test Case Design

Test cases are designed based on the manufacturer's design specifications and the relevant technical requirements set forth by the VVSG. Test cases shall be based on the following aspects of the voting system:

- Hardware qualitative examination design
- Hardware environmental test case design
- Software module test case design and data
- Software functional test case design
- System level test case design

Test cases shall provide information regarding the sequence of actions to be performed for the execution of a test, the requirements being met, the test objective, test configuration, equipment needed, special requirements, assumptions, and pass/fail criteria. Once the test cases are finalized, they will be validated and published for use in the test campaign. The validation of the test case will be accomplished by technical review and approval. This validation will include the following: confirmation of adequate test coverage of all requirements; confirmation that test case results are not ambiguous and gave objective pass/fail criteria; and confirmation that any automated test suites will produce valid results.

4.4.1 Hardware Qualitative Design

The OVS 2.0 is being evaluated as a new system and will require the full suite of hardware and electrical testing as detailed in the 2005 VVSG. These tests are listed below:

Electrical Tests:

- Electrical Power Disturbance
- Electromagnetic Radiation
- Electrostatic Disruption
- Electromagnetic Susceptibility
- Electrical Fast Transient
- Lightning Surge
- Conducted RF Immunity
- Magnetic Fields Immunity
- Electrical Supply

Environmental Tests:

- Bench Handling
- Vibration
- Low Temperature
- High Temperature
- Humidity
- Temperature Power Variation
- Acoustic

4.4.1.1 Mapping of Requirements to Specific Interfaces

This information shall be included in the EAC provided matrix.

4.4.2 Hardware Environmental Test Case Design

No previous examinations have been performed on the OVS 2.0. The voting system hardware shall be subjected to the tests specified in Section 4.4.1. Testing will be performed by personnel verified by Pro V&V to be qualified to perform the test. Pro V&V will utilize a third-party test facility for performance of the electrical and environmental tests. All pre and post operational status checks shall be conducted by Pro V&V personnel.

4.4.3 Software Module Test Case Design

Pro V&V shall review the manufacturer's program analysis, documentation, and module test case design and shall evaluate the test cases for each module with respect to flow control parameters and entry/exit data. As needed, Pro V&V shall design additional test cases to satisfy the coverage criteria specified in Volume II, Section 7.2.1.

Component Level Testing will be implemented during the FCA for each component and subcomponent. During the source code review, compliance builds, and security testing, Pro V&V will utilize limited structural-based techniques (white-box testing). Additionally, specification-based techniques (black-box testing) will be utilized for the individual software components.

Pro V&V shall define the expected result for each test and the ACCEPT/REJECT criteria for certification. If the system performs as expected, the results will be accepted. If the system does not perform as expected, an analysis will be performed to determine the cause. The test will be repeated in an attempt to reproduce the results. If the failure can be reproduced and the expected results are not met, the system will have failed the test. If the results cannot be reproduced, the test will continue. All errors encountered will be documented and tracked through resolution.

4.4.4 Software Functional Test Case Design

Pro V&V shall review the manufacturer-submitted test plans and data to verify that the individual performance requirements specified in the EAC 2005 VVSG and the TDP are reflected in the software. As part of this process, Pro V&V shall review the manufacturer's test case design and prepare a detailed matrix of system functions and the test cases that exercise them. Pro V&V shall also prepare a test procedure describing all test ballots, operator procedures, and the data content of output reports. Pro V&V shall define abnormal input data and operator actions and then design test cases to verify that the system is able to handle and recover from these abnormal conditions. During this review, emphasis shall be placed on those functions where the manufacturer data on module development, such as the system release notes and comments within the source code, reflects significant debugging problems, and on functional tests that resulted in high error rates.

Pro V&V shall define the expected result for each test and the ACCEPT/REJECT criteria for certification. If the system performs as expected, the results will be accepted. If the system does not perform as expected, an analysis will be performed to determine the cause. The test will be repeated in an attempt to reproduce the results. If the failure can be reproduced and the expected results are not met, the system will have failed the test. If the results cannot be reproduced, the test will continue. All errors encountered will be documented and tracked through resolution.

4.4.5 System-Level Test Case Design

System Level testing will be implemented to evaluate the complete system. This testing will include all proprietary components and COTS components (software, hardware, and peripherals) in a configuration of the system's intended use. For software system tests, the tests shall be designed according to the stated design objective without consideration of its functional

specification. The system level hardware and software test cases shall be prepared independently to assess the response of the hardware and software to a range of conditions.

4.5 Security Functions

The objective of the Security Testing is to evaluate the effectiveness of the voting system in detecting, preventing, recording, reporting, and recovering from security threats. To evaluate the integrity of the system, Pro V&V shall develop specifically designed test cases in an attempt to defeat the access controls and security measures documented in the system TDP. A threat matrix shall be created to determine the risks and vulnerabilities. An evaluation of the system shall be accomplished by utilizing a combination of functional testing, source code review, and Fortify Static Code Analyzer. All findings will be reported to the EAC and Unisyn.

The test methods for performing the Security Testing are execution and review. The examiner will review the submitted TDP to verify that documented access and physical controls are in place. Following the documented procedures, the examiner will configure the voting system for use and functionality to verify that the documented controls are in place and adequate and meet the stated requirements.

Physical Security will be tested by setting up the system as described in the TDP and then examining the effectiveness and comprehensiveness of physical security measures.

Administrative Security will be tested by examining the system's documented security instructions and procedures for effectiveness and breadth.

Logical security will be tested as part of FCA testing by a recognized security expert who not only will review the physical and administrative testing outcomes, but will perform the following tests on system components: Vulnerability Scans, SCAP Scans, and Physical Bypass Attempts.

4.6 TDP Evaluation

In order to determine full compliance with the EAC 2005 VVSG, three phases of TDP review shall be conducted:

- Initial TDP Review: The first review is performed to determine whether the TDP submitted is complete enough to perform TDP review. This is an abbreviated review. Each document is read to determine whether it provides enough description of the submitted voting system components and whether it at least generically addresses VVSG requirements. The results of the review are used in determining contractual requirements for the test campaign.
- Compliance Review: This review is conducted on a document-by-document basis to determine if every Federal, State, or manufacturer-stated requirement has been met based on the context of each requirement. This review does not address consistency or completeness of documents. The review is more complex than the initial TDP review. Results of the review of each document are entered on the TDP Review Checklist and are reported to the manufacturer for disposition of any anomalies. This process is ongoing until all anomalies are resolved.

Any revised documents during the TDP review process are compared with the previous document revision to determine changes made, and the document is re-reviewed to determine whether subject requirements have been met.

• Consistency/Completeness Review: The third TDP review is completed after the review for compliance has been performed (the Consistency/Completeness TDP Review may overlap the Compliance Review in part). This review is to ensure the information included in the TDP documents is consistent across documents, especially in component naming, software and firmware versioning, and the hardware, software, and firmware included with the voting system submitted for testing. Any revisions to a document during the TDP review process which affect other documents must also be revised. As with the other TDP reviews, the TDP Review Checklist is utilized to report any anomalies to the manufacturer for resolution, if required. The TDP review continues until all anomalies have been satisfactorily resolved.

A listing of all documents contained in OVS 2.0 TDP is provided in Table 4-2.

Document Number	Description	Version	Release
04-00512	Technical Data Package-Document List and Version Control	1.0	2.0
04-00446	OVS System Overview	1.0	2.0
04-00444	System Functionality Description	1.0	2.0
04-00458	System Hardware Specification	1.0	2.0
04-00464	Software Design and Specification	1.0	2.0
04-00447	System Security Specification	1.0	2.0
04-00453	System Test and Verification Plan	1.0	2.0
04-00460	Systems Operations Procedure: Warehouse Technician's Guide	1.0	2.0
04-00459	System Maintenance Procedures	1.0	
04-00445	Personnel Training and Deployment Requirements	1.0	2.0
04-00448	Configuration Management Plan	1.0	2.0
04-00454	Quality Assurance Plan	1.0	2.0
04-00427	Election Manager User Guide	1.0	2.0
04-00428	Ballot Layout Manager User Guide	1.0	2.0
04-00429	Election Server User Guide	1.0	2.0
04-00430	Software Server User Guide	1.0	2.0
04-00431	Tabulator Client User Guide	1.0	2.0
04-00432	Tabulator User Guide	1.0	2.0
04-00433	Tabulator Reports User Guide	1.0	2.0
04-00495	OVCS User Guide	1.0	2.0
04-00530	Auditor Users Guide	1.0	2.0
04-00549	EOS Linux and OCS Installation Guide	1.0	2.0
04-00449	System Coding Standards	1.0	2.0
04-00462	Election Day Troubleshooter's Guide	1.0	2.0
04-00463	Election Day Pollworker's Guide	1.0	2.0
04-00494	OVS Acronyms	1.0	2.0
04-00503	OVS Paper Specification	1.0	2.0

 Table 4-2. TDP Documents

4.7 Source Code Review

Pro V&V will review the submitted source code to the EAC 2005 VVSG and the manufacturersubmitted coding standards. Prior to initiating the software review, Pro V&V shall verify that the submitted documentation is sufficient to enable: (1) a review of the source code and (2) Pro V&V to design and conduct tests at every level of the software structure to verify that design specifications and performance guidelines are met.

4.8 QA and CM System Review

The Unisyn Quality and Configuration Management Manuals shall be reviewed for their fulfillment of Volume I, Sections 8 and 9, and the requirements specified in Volume II, Section 2. The requirements for these sections establish the quality assurance and configuration standards for voting systems to which manufacturers must conform and require voting system manufacturers to implement a quality assurance and configuration management program that is conformant with recognized ISO standards. As part of the review process, the Unisyn TDP documents will be reviewed to determine if the stated policies are being followed.

4.9 PCA

The physical configuration audit compares the voting system components submitted for qualification to the manufacturer's technical documentation, and shall include the following activities:

• Establish a configuration baseline of software and hardware to be tested; confirm whether manufacturer's documentation is sufficient for the user to install, validate, operate, and maintain the voting system

• Verify software conforms to the manufacturer's specifications; inspect all records of manufacturer's release control system; if changes have been made to the baseline version, verify manufacturer's engineering and test data are for the software version submitted for certification

• If the hardware is non-COTS, Pro V&V shall review drawings, specifications, technical data, and test data associated with system hardware to establish system hardware baseline associated with software baseline

• Review manufacturer's documents of user acceptance test procedures and data against system's functional specifications; resolve any discrepancy or inadequacy in manufacturer's plan or data prior to beginning system integration functional and performance tests

• Subsequent changes to baseline software configuration made during testing, as well as system hardware changes that may produce a change in software operation are subject to re-examination

4.10 FCA

The functional configuration audit encompasses an examination of manufacturer's tests, and the conduct of additional tests, to verify that the system hardware and software perform all the functions described in the manufacturer's documentation submitted in the TDP.

In addition to functioning according to the manufacturer's documentation tests will be conducted to insure all applicable EAC 2005 VVSG requirements are met.

4.11 Accuracy

The accuracy test ensures that each component of the voting system can each process 1,549,703 consecutive ballot positions correctly within the allowable target error rate. The Accuracy test is designed to test the ability of the system to "capture, record, store, consolidate and report" specific selections and absences of a selection. The required accuracy is defined as an error rate. This rate is the maximum number of errors allowed while processing a specified volume of data. For paper-based voting systems the ballot positions on a paper ballot must be scanned to detect selections for individual candidates and contests and the conversion of those selections detected on the paper ballot converted into digital data.

In an effort to achieve this and to verify the proper functionality of the units under test, the following methods will be used to test components of the voting system:

The accuracy requirements for the OVO will be met by the execution of the standard accuracy test utilizing pre-marked ballots of each ballot length supported, OVI produced ballots, and FVT produced ballots. For the accuracy test all ballots created by the FVT will be created utilizing the bar code reader to initialize the session.

The OVO will be tested by utilizing a combination of hand marked (70%) and pre-marked (30%) ballots to achieve accuracy rate greater than 1,549,703 correct ballot positions. The OVCS will be tested by utilizing hand marked ballots to achieve accuracy rate greater than 1,549,703 correct ballot positions

4.12 Volume & Stress

Tests to investigate the system's response to conditions that tend to overload the system's capacity to process, store, and report data. The test parameters will focus on the system's stated limits and the ballot logic for areas such as the maximum number of active voting positions, maximum number of ballot styles, maximum candidates, maximum contests, and stated limits within the EMS. This test will be utilized to ensure the system can achieve the manufacturer's TDP claims of what the system can support. Testing will be performed by exercising an election definition and test cases developed specifically to test for volume and stress conditions of the system being tested.

4.13 System Integration

System Level test for the integrated operation of both hardware and software. Compatibility of the voting system software components or subsystems with one another, and with other components of the voting system environment, shall be determined through functional tests integrating the voting system software with the remainder of the system.

Additionally, the system shall be configured exactly as it would for normal field use. This includes connecting all supporting equipment and peripherals including ballot boxes, voting booths (regular and accessible), and any physical security equipment such as locks and ties.

Pro V&V personnel shall properly configure and test the system by following the procedures detailed in the OVS 2.0 voting system technical documentation.

5.0 TEST DATA

The following subsections provide information concerning test data recording, criteria, and reduction.

5.1 Test Data Recording

All equipment utilized for test data recording shall be identified in the test data package. The output test data shall be recorded in an appropriate manner as to allow for data analysis. For source code and TDP reviews, results shall be compiled in reports and submitted to Unisyn for resolution.

5.2 Test Data Criteria

The OVS 2.0 shall be evaluated against all applicable requirements contained in the EAC 2005 VVSG. The acceptable range for system performance and the expected results for each test case shall be derived from the manufacturer-submitted technical documentation and the EAC 2005 VVSG.

5.3 Test Data Reduction

Test data shall be processed and recorded in the test log book and the relevant Test Cases.

6.0 TEST PROCEDURE AND CONDITIONS

The following subsections detail the facility requirements, test setup conditions, and sequence of testing.

6.1 Facility Requirements

Unless otherwise annotated, all testing shall be conducted at the Pro V&V test facility located in Huntsville, AL, by personnel verified by Pro V&V to be qualified to perform the test.

Unless otherwise specified herein, testing shall be performed at the following standard ambient conditions and tolerances:

- Temperature: $68-75 \circ F (\pm 3.6 \circ F)$
- Relative Humidity: Local Site Humidity
- Atmospheric Pressure: Local Site Pressure
- Time Allowable Tolerance: $\pm 5\%$

TP-01-01-UNI-2017-01.01 Rev. B

Testing performed at third-party laboratories will be subject to the test parameters and tolerances defined by VVSG. If not specified in VVSG, the test facilities' standard parameters and tolerances will be used. These will be reported in the final Test Report.

6.2 Test Set-up

All voting system equipment shall be received and documented using Pro V&V proper QA procedures. Upon receipt of all hardware, an inspection will be performed to verify that the equipment received is free from obvious signs of damage and/or degradation that may have occurred during transit. If present, this damage shall be recorded, photographed, and reported to the Unisyn Representative. Additionally, a comparison shall be made between the recorded serial numbers/part numbers and those listed on shipper's manifest and any discrepancies shall be reported to the Unisyn Representative. TDP items and all source code received shall be inventoried and maintained by Pro V&V during the test campaign.

During test performance, the system shall be configured as it would be for normal field use. This includes connecting all supporting equipment and peripherals.

6.3 Test Sequence

The OVS 2.0 will be evaluated against all applicable requirements in the EAC 2005 VVSG. There is no required sequence for test performance.

7.0 TEST OPERATIONS PROCEDURES

Pro V&V will identify PASS/FAIL criteria for each executed test case. The PASS/FAIL criteria will be based on the specific expected results of the system. In the case of an unexpected result that deviates from what is considered standard, normal, or expected, a root cause analysis will be performed.

Pro V&V will evaluate every EAC 2005 VVSG requirement applicable to the OVS 2.0 voting system. Any deficiencies noted will be reported to the EAC and the manufacturer. If it is determined that there is insufficient data to determine compliance, this test plan will be altered and additional testing will be performed.

7.1 **Proprietary Data**

All data and documentation considered by the manufacturer to be proprietary will be identified and documented in an independent submission along with a Notice of Protected Information.

APPENDIX A

PROJECT SCHEDULE

Task Name	Start Date	End Date	Assigned To	Duration	Predeces
Readiness for Testing (TRR)	12/28/16	01/11/17		11d	
EAC Application Submitted	12/28/16	12/28/16	William	1d	
TDP Delivered	12/28/16	12/28/16	Diane	1d	
Source Code Delivered	12/28/16	12/28/16	Jack	0	
Equipment Delivered	01/16/17	01/16/17	William	0	
TDP Verification	12/29/16	12/29/16	Diane	1d	4
Source Code Verification	12/28/16	12/28/16	Jack	1d	5
Equipment Verification	01/16/17	01/16/17	William	1d	6
System Setup	01/17/17	01/18/17	William	2d	9
Mark Reading Test	01/19/17	01/20/17	William	2d	10
VRT Status Update	01/23/17	01/23/17	William	1d	11
Application Approved by EAC	01/24/17	01/25/17	William	2d	12
TDP	12/29/16	06/22/17		125d	
Initial Review	12/29/16	01/04/17	Diane	5d	4
Compliance Review	01/05/17	06/08/17	Diane	110d	15
Final review	06/09/17	06/22/17	Diane	10d	16
Test Plan	02/13/17	05/05/17		60d	
Test Plan Creation	02/13/17	03/02/17	Wendy	14d	
Vendor Review & Comments	03/03/17	03/06/17	Wendy	2d	19
EAC Submission & Review	03/07/17	04/12/17	Wendy	27d	20
EAC Comment Review & Update	04/13/17	04/20/17	Wendy	6d	21
EAC Submission & Review of Revision	04/21/17	05/04/17	Wendy	10d	22
EAC Approved Test Plan	05/05/17	05/05/17	Wendy	1d	23
Source Code	03/13/17	03/21/17	Wendy	7d	20
Automated Review	03/13/17	03/13/17	Jack	1d	
Source Code Review	03/14/17	03/15/17	Jack	2d	26
Source Code Re-Review	03/16/17	03/16/17	Jack	1d	20
Document Review	03/17/17	03/17/17	Jack	1d	28
Compliance Build	03/20/17	03/21/17	Jack	2d	20
System Delivery & Setup	01/16/17	03/21/17	Jack	49d	25
PCA	01/16/17	01/16/17	William	1d	6
System Setup	01/17/17	01/18/17	William	2d	32
System Loads & Hardening	03/22/17	03/23/17	William	2d 2d	32
· ·	03/22/17	05/23/17 05/04/17	vviiliditi	30d	30
Hardware Testing			\\/alkar		24
Electrical Testing (OVO)	03/24/17	04/06/17	Walker	10d	34
Electrical Testing (OVI)	03/24/17	04/21/17	Walker	21d	34
Temp Power	04/24/17	04/28/17	Walker	5d	37
Electrical Supply	05/01/17	05/02/17	William	2d	38
Acoustic	05/03/17	05/03/17	William	1d	39
Maintainability	05/04/17	05/04/17	William	1d	40
System Level Testing	05/01/17	07/03/17		45d	
FCA	05/01/17	06/12/17	William	30d	38
Security (include SCAP)	06/13/17	06/16/17	Becky	4d	43
Usability	06/13/17	06/14/17	William	2d	43
Accessibility	06/13/17	06/14/17	William	2d	43
Volume & Stress	06/15/17	06/19/17	William	3d	46
Accuracy	06/20/17	06/22/17	William	3d	47
Regression Testing	06/23/17	06/23/17	William	1d	48
Trusted Build	06/26/17	06/26/17	Jack	1d	49
System Loads & Hardening	06/27/17	06/27/17	William	1d	50
System Integration	06/28/17	07/03/17	William	4d	51
Test Report	06/20/17	08/24/17		47d	_
Test Report Creation	06/20/17	07/03/17	Wendy	10d	47
Vendor Review & Comments	07/05/17	07/05/17	Wendy	1d	54
EAC Submission & Review	07/06/17	08/02/17	Wendy	20d	55
EAC Comment Review & Update	08/03/17	08/09/17	Wendy	5d	56
LAC Comment Review & Opuale					